

I

KZR INiG System/8



Certification system of sustainable biofuels,	Issue: 3 rd
biomass fuels and bioliquids production	Date: 19/12/2023
Guidelines for the determination of the life cycle per	Page 2 of 69
unit values of GHG emissions for biofuels, biomass	C
fuels and bioliquids	

Guidelines for the determination of the lifecycle per unit values of GHG emissions for biofuels, biomass fuels and bioliquids

by The Oil and Gas Institute - National Research Institute

KZR INiG System/8	Cracow, December 2023	Directive 2018/2001



Certification system of sustainable biofuels,	Issue: 3 rd
biomass fuels and bioliquids production	Date: 19/12/2023
Guidelines for the determination of the life cycle per	Page 3 of 69
unit values of GHG emissions for biofuels, biomass	
fuels and bioliquids	

List of contents

1.	Introduction	4
2.	Normative references	6
3.	Definitions	6
	Guidelines for the determination of greenhouse gases emissions in the life cycle of of uels	7
	4.1. Conditions for use of default and actual values	7
	4.2. Calculation of actual values of greenhouse gas emissions in the life cycle of biofuels biomass fuels and bioliquids	
	4.2.1. Credibility of data sources	9
	4.2.2. Applicable units	. 10
	4.2.3. System boundaries, completeness of the data	11
	4.2.4. Actual value calculation	. 12
	4.2.4.1. Biofuels and bioliquids	. 12
	4.2.4.2. Biomass fuels	. 15
	4.2.4.3. Overall guidelines referring biofuels, bioliquid and biomass fuels	. 20
	4.2.4.4. Emissions from the extraction or cultivation of raw materials, eec,	
	4.2.4.5. Annual emissions from carbon stock changes caused by land-use change, e	128
	4.2.4.6. Emission saving from soil carbon accumulation via improved agricultural management e _{sca}	31
	4.2.4.7. Emissions from processing, e _p	37
	4.2.4.8. Emissions from transport and distribution, etd	. 39
	4.2.4.9. Emissions from the fuel in use, e _u	41
	4.2.4.10. Emission savings from carbon capture and geological storage e_{ccs} , Emission savings from carbon capture and replacement, e_{ccr}	
	4.3. Biofuels/bioliquids partially originating from renewable sources	.44
	4.4. Allocation of GHG emissions to co-products and waste/residues	. 45
	4.5. Adjusting GHG emissions estimates throughout the chain of custody	. 52
	4.6. Usage of default values	. 54
5.	Verified data collecting	. 54
6.	Switching type of GHG emissions	. 55
7.	Annex list	. 57
8.	Changes compared to the previous edition	57



1. Introduction

The use and production of biofuels, bioliquids and biomass fuels should lead to reductions in greenhouse gas emissions compared to fossil fuels.

With respect to Article 29(10) of RED II, the primary role of this document is to ensure that operators deliver accurate data on GHG emissions of biofuels, bioliquids and biomass fuels.

Rules described in this document are to ensure that operators deliver accurate data on GHG emissions of biofuels, bioliquids and biomass fuels according to the methodology set out in Article 31 of Directive (EU) 2018/2001.

Member States will verify whether these emissions fulfil the requirements of the Renewable Energy Directive recast. For this purpose, the Member States need to be informed of the date that the biofuel, bioliquid or biomass installation was in operation.

As defined in the RED II directive and in the document System KZR INiG/1 biofuel, bioliquids and biomass fuels are obliged to meet GHG reduction threshold (saving).

Greenhouse gas emissions savings from biofuel are calculated according to following equation [1]:

$$SAVING = (E_F - E_B)/E_F$$
[1]

where:

 E_B – total emission from the biofuel

 E_F – total emissions from the fossil fuel comparator for transport.

Greenhouse gas emissions savings from heat and cooling, and electricity being generated from bioliquids are calculated according to following equation:

 $SAVING = (EC_{F(h\&c,el)} - EC_{B(h\&c,el)})/EC_{F(h\&c,el)},$

where:

 $EC_{B(h\&c,el)}$ =total emissions from the heat or electricity; and

 $EC_{F(h\&c,el)}$ =total emissions from the fossil fuel comparator for useful heat or electricity.

Greenhouse gas emissions savings from biomass fuels used as transport fuels are calculated according to following equation:

SAVING = (EF(t) - EB)/EF(t) [2]

KZR INiG System/8	Cracow, December 2023	Directive 2018/2001



where:

 E_B =total emissions from biomass fuels used as transport fuels; and $E_{F(t)}$ =total emissions from the fossil fuel comparator for transport.

Greenhouse gas emissions savings from heat and cooling, and electricity being generated from biomass fuels are calculated according to following equation:

 $SAVING = (EC_{F(h\&c,el)} - EC_{B(h\&c,el)})/EC_{F(h\&c,el)},$ [3]

where:

 $EC_{B(h\&c,el)}$ =total emissions from the heat or electricity,

 $EC_{F(h\&c,el)}$ =total emissions from the fossil fuel comparator for useful heat or electricity.

For biofuels, the fossil fuel comparator $E_{F(t)}$ shall be **94 g CO_{2eq}/MJ**.

For bioliquids used for the production of electricity, the fossil fuel comparator $EC_{F(e)}$ shall be **183 g CO_{2eq}/MJ**.

For bioliquids used for the production of useful heat, as well as for the production of heating and/or cooling, the fossil fuel comparator $EC_{F(h\&c)}$ shall be **80 g CO₂eq/MJ**.

For biomass fuels used for the production of electricity, the fossil fuel comparator $EC_{F(el)}$ shall be **183 g CO_{2eq}/MJ** electricity or **212 g CO_{2eq}/MJ** electricity for the outermost regions.

For biomass fuels used for the production of useful heat, as well as for the production of heating and/or cooling, the fossil fuel comparator $E_{CF(h)}$ shall be **80 g CO_{2eq}/MJ** heat.

For biomass fuels used for the production of useful heat, in which a direct physical substitution of coal can be demonstrated, the fossil fuel comparator $EC_{F(h)}$ shall be **124 g CO2eq/MJ** heat.

For biomass fuels used as transport fuels, the fossil fuel comparator $E_{F(t)}$ shall be $94\;g\;CO_{2eq}/MJ.$

The Commission shall adopt delegated acts in accordance with Article 35 to supplement this Directive by specifying the methodology to determine the share of biofuel, and biogas for transport, resulting from biomass being processed with fossil fuels in a common process, and by specifying the methodology for assessing greenhouse gas emissions savings from renewa-

	KZR INiG System/8	Cracow, December 2023	Directive 2018/2001
--	-------------------	-----------------------	---------------------



ble liquid and gaseous transport fuels of non-biological origin and from recycled carbon fuels, which shall ensure that credit for avoided emissions is not given for CO_2 the capture of which has already received an emission credit under other provisions of law. These methodologies will be implemented into the KZR INiG with immediate effect.

2. Normative references

The normative references, covering all aspects of the KZR INiG System, are the following linked documents, which should be read in conjunction.

KZR INiG System /1/ Description of the KZR INiG System – general rules
KZR INiG System /2/ Definitions
KZR INiG System /3/ Reference with national legislation
KZR INiG System /4/ Land use for raw materials production – lands with high carbon stock
KZR INiG System /5/ Land use for raw materials production – biodiversity
KZR INiG System /6/ Land use for raw materials production – agricultural and environmental requirements and standards
KZR INiG System /7/ Guidance for proper functioning of mass balance system
KZR INiG System /8/ Guidelines for the determination of the life cycle per unit values of GHG emissions for biofuels, biomass fuels and bioliquids
KZR INiG System /10/ Guidelines for auditor and conduct of audit
KZR INiG System /11/ Forest biomass

Directive (EU) 2018/2001 of the European Parliament and of the Council of 11 December 2018 on the promotion of the use of energy from renewable sources

Directive 98/70/EC of The European Parliament and of the Council of 13 October 1998 relating to the quality of petrol and diesel fuels and amending Council Directive 93/12/EEC.

3. Definitions

KZR INiG System/2/Definitions

KZR INiG System/8 Cracow, December 2023 Directive 2018/2001



4. Guidelines for the determination of greenhouse gases emissions in the life cycle of biofuels

4.1. Conditions for use of default and actual values

Detailed rules for the calculation of greenhouse gas emissions, applied in a particular certification system, must adhere to the RED II methodology. Therefore, extracts from the RED II, concerning this issue, are cited below.

Article 31 of the RED II "*Calculation of the greenhouse gas impact of biofuels, bioliquids and biomass fuels*" provides the following methods of calculation of greenhouse gas emissions in the biofuel life cycle:

- a) where a default value for greenhouse gas emission saving for the production pathway is laid down in part A or B of Annex V for biofuels and bioliquids and in Part A of Annex VI for biomass fuels where the e₁ value for those biofuels or bioliquids calculated in accordance with point 7 of part C of Annex V and for those biomass fuels calculated in accordance with point 7 of Part B of Annex VI is equal to or less than zero, by using that default value;
- b) by using an actual value calculated in accordance with the methodology laid down in part C of Annex V for biofuels and bioliquids and in Part B of Annex VI for biomass fuels;
- c) by using a value calculated as the sum of the factors of the formulas referred to in point 1 of Part C of Annex V, where disaggregated default values in Part D or E of Annex V may be used for some factors, and actual values, calculated in accordance with the methodology laid down in Part C of Annex V, are used for all other factors;
- d) by using a value calculated as the sum of the factors of the formulas referred to in point 1 of Part B of Annex VI, where disaggregated default values in Part C of Annex VI may be used for some factors, and actual values, calculated in accordance with the methodology laid down in Part B of Annex VI, are used for all other factors.

Re a)

Default values/disaggregated default values can be applied only if the process technology and feedstock used for the production of the fuels match their description and scope and in the case of biomass fuels also the transport distance. In case specific technologies are set out, the default values can only be used if those technologies were actually applied. In most cases, it can easily be checked which default value should be applied because many specify only the feedstock used for the production of the biofuel. Others depend also on the energy carrier used for processing, transport distance. Two pathways require additionally the use of processes es with methane capture at the oil mill. These default values can be applied by economic op-

KZR INiG System/8	Cracow, December 2023	Directive 2018/2001



erators only when the approved methane capture methods and auditing requirements are described in detail in the scheme documents. Methane capture methods can only be approved when their application ensures that the methane is captured in an efficient manner similar to what has been assumed in the calculation of the default values. For the calculation of the default values, it was assumed that methane emissions are reduced so that without allocating emissions to palm oil mill effluent (POME), plants emit less than 5.46 kgs of methane per tonne of CPO.

Where biomethane is used as compressed biomethane as a transport fuel, a value of $4.6 \text{ g CO}_2 \text{ eq/MJ}$ biomethane needs to be added to the default values.

It is important to note that there are no default emissions values for the component 'land-use changes' (e_l in formula 2 section 4.2.4). If disaggregated default values are used for the cultivation stage, GHG emissions from land-use changes must be added to them.

For biofuels, bioliquid and biomass fuels not falling under the points mentioned above, the actual value for cultivation shall be used.

Both default values and disaggregated default values for all production pathways are listed in Annex 1 to this document.

Re b)

Actual values of GHG emissions resulting from the production of biofuels, bioliquids and biomass fuels may be used in every case.

Re c) and d)

The RED II also allows the use of the sum of disaggregated default values and calculated actual values. Given the complex character of the methodology, adopting this solution may be the most convenient by KZR INiG participants.

NUTS II values being subject to the implementing act in accordance with article 31(4) of Directive 2018/2001 can be used by economic operators.

It is also possible to calculate average GHG values for a certain region, provided that this takes place on a more fine-grained level. Use of such values should be restricted to farm groups only.

In this context, it is important to note that the values included in the NUTS 2 reports do not represent disaggregated default values.

It is necessary to communicate whether the calculation of actual values remains an option.

KZR INiG System/8 Cracow, December 2023 Directive 2018/200	01
--	----



Therefore, whenever information that is relevant for the calculation of actual emissions is not adequately taken into account, it must be clearly documented that default values have had to be used.

In every case, annualized emissions from carbon stock changes caused by land-use change that has occurred since January 2008, are taken into account.

Gas losses must be included in the scope of the GHG emissions savings calculation. A standard industry factor can be applied for this purpose.

4.2. Calculation of actual values of greenhouse gas emissions in the life cycle of biofuels, biomass fuels and bioliquids

In cases when the above conditions for usage of default values/ disaggregated default values are not met, or when the actual emission generated during a given process is lower than the one cited in the RED II, the economic operator has the option of providing the actual value of emissions in terms of units of mass or energy of the biomass/processed biomass.

If at any point of the chain of custody emissions have occurred and are not recorded, so that the calculation of an actual value is no longer feasible for operators downstream in the chain of custody, this must be clearly indicated in the delivery notes.

All the calculations are carried out based on the dry weight of the raw material / product.

In accordance with the KZR INIG System guidelines, determination of actual values shall be carried out based on credible data, in a clear and transparent way, easy to verify.

Emissions from the manufacture of machinery and equipment shall not be taken into account.

GHG emissions from fuels, E, shall be expressed in terms of grams of CO_2 equivalent per MJ of fuel, gCO_2eq/MJ .

The calculations shall be carried out for a defined time period set by the economic producer. This defined time period cannot be longer than one year.

Economic operators can only make actual GHG values claims after the capability to conduct actual value calculations has been verified by an auditor during an audit.

4.2.1. Credibility of data sources

Numerical data constituting a base for determination of values of GHG emissions per unit of mass or energy usually originate from many sources; for instance, they can be operator-generated (such as size of production or quantity of energy used for production) – data called primary data or obtained from external sources (e.g. emission factors for raw materials or energy purchased from an external supplier) – data called secondary data. The data generated within the plant (basic data) shall be stored in properly organized datasets, enabling reviews and verification in a simple way. Data used to calculation covering mass and energy balance

KZR INiG System/8 Cracow, December 2023 Directive 2018/2001



(primary data) are always actual values originating from an installation, from production process.

In cases when data are gathered from external sources (secondary data), particular care shall be taken to maintain their transparency and to properly document their origin. Literature data, collected for particular needs, shall originate from commonly available sources, be well documented and transparent.

For the purpose of actual GHG emission calculations, whenever available, the standard calculation values listed in Annex IX of COMMISSION IMPLEMENTING REGULATION (EU) of 14.6.2022 on rules to verify sustainability and greenhouse gas emissions saving criteria and low indirect land-use change-risk criteria shall be applied. In case alternative values are chosen this must be duly justified and flagged up in the documentation of the calculations in order to facilitate the verification by auditors.

Apart from the option to use default values set out in Directive 2018/2001 (RED II), economic operators can use actual values for fuels used in the production process (both transport fuels and heating fuels), calculated in line with the methodologies in Annexes V and VI of RED II. In such a case, the calculations shall be duly verified and certified before they can be used. In case fuels are bought from the distribution network (i.e. gas stations) and biofuels have been blended in the fuels mix, the calculation of the GHG emissions factor of the biofuel component may be based on an actual value as long as the biofuel batch have been duly certified and traced to the point of the supplier that has put it on the market. The Union database once operational will facilitate this process.

4.2.2. Applicable units

In accordance with the requirements of the RED II, the only unit approved for the determination of intensity of GHG emissions is gCO_{2eq}/MJ of energy contained in the biofuel. Actual values for GHG emissions for raw material and intermediate product shall be expressed in gCO_{2eq}/dry -ton. Only two kinds of units are acceptable: gCO_{2eq}/MJ for final fuel and gCO_{2eq}/dry -ton for raw material and intermediate product.

Greenhouse gas emissions from biomass fuels shall be expressed as follows:

(a) greenhouse gas emissions from biomass fuels, E, shall be expressed in terms of grams of CO_2 equivalent per MJ of biomass fuel, g CO_2 eq/MJ;

(b) greenhouse gas emissions from heating or electricity, produced from biomass fuels, EC, shall be expressed in terms of grams of CO_2 equivalent per MJ of final energy commodity (heat or electricity), g CO_2 eq/MJ.

To receive information on emissions per dry-ton of feedstock, the following formula has to be applied:

KZR INiG System/8 Cracow, December 2023 Directive 2018/2001



Certification system of sustainable biofuels,	Issue: 3 rd
biomass fuels and bioliquids production	Date: 19/12/2023
Guidelines for the determination of the life cycle per	Page 11 of 69
unit values of GHG emissions for biofuels, biomass	
fuels and bioliquids	

$$e_{ec}feedstock_{a}\left[\frac{gCO_{2}eq}{kg_{dry}}\right] = \frac{e_{ec}feedstock_{a}\left[\frac{gCO_{2}eq}{kg_{moist}}\right]}{(1 - moisture\ content)}$$
[4]

The moisture content should be the value measured after delivery or, if this is not known, the maximum value allowed by the delivery contract.

4.2.3. System boundaries, completeness of the data

The boundaries of the system of GHG emissions calculation in a given production plant (at a particular stage of a biofuel's life cycle) shall converge with those determined for development of a mass balance system (in accordance with the guidelines of the document *System KZR INiG*/7). The Figure below shows the boundaries of the calculation system schematically.

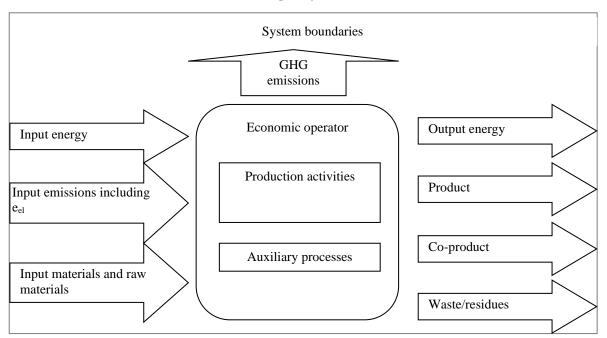


Fig.1 System boundaries

It is necessary to define all streams of raw materials, other materials and energies entering and exiting the system. The economic operator carrying out the calculations is responsible for both minuteness of detail and scope of inclusion of the production activity within the system

KZR INiG System/8 Cracow, December 2023 Directive 2018/2001



boundaries. The significance of the input data in the general GHG balance, and completeness and quality of the values collected from other sources, are the guidelines.

In the performance of some technological processes, small quantities of raw materials and reagents are utilized (e.g. antifoam agents, corrosion inhibitors, water treatment chemicals). Influence of these streams in GHG emission results is slight and may be omitted if adjusted with a verifier. In such cases, the rule recommended for the evaluation of the magnitude of influence of component data on the result stipulates that if this value does not influence the value of the biofuel's ability to limit greenhouse gases emission saving rounded to one percentage point, the given factor may be disregarded.

4.2.4. Actual value calculation

If at any point of the chain of custody emissions have occurred and are not recorded, so that the calculation of an actual value is no longer feasible for operators downstream in the chain of custody, this must be clearly indicated in the delivery notes.

4.2.4.1. Biofuels and bioliquids

Greenhouse gas emissions from the production and use of biofuels and bioliquids shall be calculated as: [4]:

$$E = e_{ec} + e_l + e_p + e_{td} + e_u - e_{sca} - e_{ccs} - e_{ccr}$$
^[5]

where:

- E = total emissions from the use of the fuel;
- e_{ec} = emissions from the extraction or cultivation of raw materials;
- e_l = annualized emissions from carbon stock changes caused by land-use change;
- e_p = emissions from processing;
- e_{td} = emissions from transport and distribution;
- e_u = emissions from the fuel in use;
- e_{sca} = emission saving from soil carbon accumulation via improved agricultural management;
- e_{ccs} = emission saving from CO₂ capture and geological storage; and
- e_{ccr} = emission saving from CO₂ capture and replacement;

KZR INiG System/8 Cracow, December 2023	Directive 2018/2001
---	---------------------



Certification system of sustainable biofuels,	Issue: 3 rd
biomass fuels and bioliquids production	Date: 19/12/2023
Guidelines for the determination of the life cycle per	Page 13 of 69
unit values of GHG emissions for biofuels, biomass	_
fuels and bioliquids	

Greenhouse gas emissions **from the production and use of bioliquids** shall be calculated as for biofuels (E), but with the extension necessary for including the energy conversion to electricity and/or heat and cooling produced, as follows:

(i) For energy installations delivering only heat:

$$EC_h = \frac{E}{\eta_h}$$

[6]

(ii) For energy installations delivering only electricity:

$$EC_{el} = \frac{E}{\eta_{el}}$$
[7]

where:

 $EC_{h,el}$ =Total greenhouse gas emissions from the final energy commodity

E =Total greenhouse gas emissions of the bioliquid before end-conversion.

 η_{el} = The electrical efficiency, defined as the annual electricity produced divided by the annual bioliquid input based on its energy content

 η_h = The heat efficiency, defined as the annual useful heat output divided by the annual bioliquid input based on its energy content

(iii) For the electricity or mechanical energy coming from energy installations delivering useful heat together with electricity and/or mechanical energy:

$$EC_{el} = \left(\frac{C_{el} \cdot \eta_{el}}{C_{el} \cdot \eta_{el} + C_h \cdot \eta_h}\right)$$
[8]

(iv) For the useful heat coming from energy installations delivering heat together with electricity and/or mechanical energy:

$$EC_h = \frac{E}{\eta_h} \left(\frac{C_h \cdot \eta_h}{C_{el} \cdot \eta_{el} + C_h \cdot \eta_h} \right)$$
[9]

KZR INiG System/8	Cracow, December 2023	Directive 2018/2001



where:

E_{Ch,el}=Total greenhouse gas emissions from the final energy commodity.

E =Total greenhouse gas emissions of the bioliquid before end-conversion.

 η_{el} =The electrical efficiency, defined as the annual electricity produced divided by the annual fuel input based on its energy content.

 η_h =The heat efficiency, defined as the annual useful heat output divided by the annual fuel input based on its energy content.

 C_{el} =Fraction of exergy in the electricity, and/or mechanical energy, set to 100 % (C_{el} = 1).

C_h=Carnot efficiency (fraction of exergy in the useful heat).

The Carnot efficiency, Ch, for useful heat at different temperatures is defined as:

$$C_h = \frac{T_h - T_o}{T_h}$$
[10]

where:

 T_h =Temperature, measured in absolute temperature (kelvin) of the useful heat at point of delivery.

 T_0 =Temperature of surroundings, set at 273,15 kelvin (equal to 0 °C)

If the excess heat is exported for heating of buildings, at a temperature below 150 °C (423,15 kelvin), C_h can alternatively be defined as follows: C_h =Carnot efficiency in heat at 150 °C (423,15 kelvin), which is: 0,3546

For the purposes of that calculation, the following definitions apply: (a) 'cogeneration' means the simultaneous generation in one process of thermal energy and electricity and/or mechanical energy; (b) 'useful heat' means heat generated to satisfy an economical justifiable demand for heat, for heating and cooling purposes; (c) 'economically justifiable demand' means the demand that does not exceed the needs for heat or cooling and which would otherwise be satisfied at market conditions.

Greenhouse gas emissions from biofuels and bioliquids shall be expressed as follows:

(a) greenhouse gas emissions from biofuels, E, shall be expressed in terms of grams of CO_2 equivalent per MJ of fuel, g CO_2 eq/MJ.

(b) greenhouse gas emissions from bioliquids, EC, in terms of grams of CO_2 equivalent per MJ of final energy commodity (heat or electricity), g CO_2eq/MJ .

KZR INiG System/8 Cra	acow, December 2023	Directive 2018/2001
-----------------------	---------------------	---------------------



When heating and cooling are co-generated with electricity, emissions shall be allocated between heat and electricity, irrespective if the heat is used for actual heating purposes or for cooling^a.

The efficiency is calculated for each unit separately. If the efficiency does not apply (e.g. total amount of heat is used for drying) it is assumed that efficiency equals 100% for the purpose of GHG emissions calculations.

The greenhouse gases taken into acount for the purposes of calculation of actual value of GHG emission shall be CO_2 , N_2O and CH_4 . For the purposes of calculating CO_2 equivalence, those gases shall be valued as follows:

CO₂: 1

N₂O: 298

CH4: 25

4.2.4.2. Biomass fuels

Greenhouse gas emissions from the production and use of biomass fuels, shall be calculated as follows: (a) Greenhouse gas emissions from the production and use of biomass fuels before conversion into electricity, heating and cooling, shall be calculated as:

$$E = e_{ec} + e_l + e_p + e_{td} + e_u - e_{sca} - e_{ccs} - e_{ccr}$$
[11]

where:

E =total emissions from the production of the fuel before energy conversion;

e_{ec} =emissions from the extraction or cultivation of raw materials;

e₁ =annualised emissions from carbon stock changes caused by land-use change;

e_p =emissions from processing;

etd =emissions from transport and distribution;

e_u =emissions from the fuel in use;

esca =emission savings from soil carbon accumulation via improved agricultural management;

e_{ccs} =emission savings from CO₂ capture and geological storage;

eccr =emission savings from CO₂ capture and replacement.

^a Heat or waste heat is used to generate cooling (chilled air or water) through absorption *chillers*. Therefore, it is appropriate to calculate only the emissions associated to the heat produced per MJ of heat, irrespectively if the end-use of the heat is actual heating or cooling via absorption chillers.

KZR INiG System/8 Cracow, December 2023	Directive 2018/2001
---	---------------------



Emissions from the manufacture of machinery and equipment shall not be taken into account.

In the case of **co-digestion** of different substrates in a biogas plant for the production of biogas or biomethane, **the default values** of greenhouse gas emissions shall be calculated as:

$$E = \sum_{l=1}^{n} S_n \cdot E_n \tag{12}$$

where:

E =greenhouse gas emissions per MJ biogas or biomethane produced from co-digestion of the defined mixture of substrates

S_n =Share of feedstock n in energy content

 E_n =Emission in g CO₂/MJ for pathway *n* as provided in Part D of Annex VI of the RED II (see also tables Chapter 2 of Annex 1 to the document System KZR INiG/8)^b

$$S_n = \frac{P_n \cdot W_n}{\sum_{1}^{n} P_n \cdot W_n}$$
[13]

where:

 P_n =energy yield [MJ] per kilogram of wet input of feedstock n^c

 W_n =weighting factor of substrate *n* defined as:

$$W_n = \frac{I_n}{\sum_{1}^{n} I_n} \cdot \left(\frac{1 - AM_n}{1 - SM_n}\right)$$
[14]

where:

 $P(Maize)\text{: }4,16 \ [MJ_{\text{biogas}}/kg \ \text{wet maize @ 65 \% moisture}]$

 $P(Biowaste) \ 3{,}41 \ [MJ_{biogas}/kg \ {\tt wet \ biowaste} \ @ \ 76 \ \% \ {\tt moisture}]$

		KZR INiG System/8	Cracow, December 2023	Directive 2018/2001
--	--	-------------------	-----------------------	---------------------

^b For animal manure used as substrate, a bonus of 45 g CO₂eq/MJ manure (- 54 kg CO₂eq/t fresh matter) is added for improved agricultural and manure management.

^c The following values of P_n shall be used for calculating typical and default values:

P(Manure): 0,50 [MJbiogas/kg wet manure @ 90 % moisture]



I_n =Annual input to digester of substrate n [of fresh matter]

AM_n =Average annual moisture of substrate _n [kg water/kg fresh matter]

 SM_n =Standard moisture for substrate n^{d} .

In the case of **co-digestion** of *n* substrates in a biogas plant for the production of electricity or biomethane, actual greenhouse gas emissions of biogas and biomethane are calculated as follows:

$$E = \sum_{1}^{n} S_n \cdot \left(e_{ec,n} + e_{td,feedstock,n} + e_{l,n} - e_{sca,n}\right) + e_p + e_{td,product} + e_u - e_{ccs} - e_{ccr}$$
[15]

where:

E =total emissions from the production of the biogas or biomethane before energy conversion; $S_n =$ Share of feedstock *n*, in fraction of input to the digester;

eec,*n* =emissions from the extraction or cultivation of feedstock n;

etd,feedstock,n =emissions from transport of feedstock *n* to the digester;

 $e_{l,n}$ =annualised emissions from carbon stock changes caused by land-use change, for feedstock *n*;

 e_{sca} =emission savings from improved agricultural management of feedstock n^{e} ;

e_p =emissions from processing;

e_{td,product} =emissions from transport and distribution of biogas and/or biomethane;

e_u =emissions from the fuel in use, that is greenhouse gases emitted during combustion;

e_{ccs} =emission savings from CO₂ capture and geological storage;

e_{ccr} =emission savings from CO₂ capture and replacement.

 $^{^{\}rm e}$ For esca a bonus of 45 g CO₂eq/MJ manure shall be attributed for improved agricultural and manure management in the case animal manure is used as a substrate for the production of biogas and biomethane

KZR INiG System/8	Cracow, December 2023	Directive 2018/2001
-------------------	-----------------------	---------------------

 $^{^{\}rm d}$ The following values of the standard moisture for substrate SMn shall be used:

SM(Maize): 0,65 [kg water/kg fresh matter]

SM(Manure): 0,90 [kg water/kg fresh matter]

SM(Biowaste): 0,76 [kg water/kg fresh matter]



Certification system of sustainable biofuels,	Issue: 3 rd
biomass fuels and bioliquids production	Date: 19/12/2023
Guidelines for the determination of the life cycle per	Page 18 of 69
unit values of GHG emissions for biofuels, biomass	-
fuels and bioliquids	

 S_n - share of feedstock *n* is calculated based on actual data on energy content in relation to dry mass.

The total emission factor of the biomass fuels resulting from a co-digestion of different substrates shall be calculated as a sum and taking into account on prorata the share of the respective inputs and their emission factors. Therefore, the GHG value needs to be calculated as a single value for the whole amount of the biogas/ bio methane, resulting from the codigestion.

Greenhouse gas emissions from the use of biomass fuels in **producing electricity, heating and cooling**, including the energy conversion to electricity and/or heat or cooling produced, shall be calculated as follows.

For energy installations delivering only heat:

$$EC_h = \frac{E}{\eta_h}$$

[16]

For energy installations delivering only electricity:

$$EC_{el} = \frac{E}{\eta_{el}}$$
[17]

where:

 $E_{Ch,el}$ = Total greenhouse gas emissions from the final energy commodity.

- E =Total greenhouse gas emissions of the fuel before end-conversion.
- η_{el} =The electrical efficiency, defined as the annual electricity produced divided by the annual fuel input, based on its energy content.
- η_h =The heat efficiency, defined as the annual useful heat output divided by the annual fuel input, based on its energy content.
- For the electricity or mechanical energy coming from energy installations delivering useful heat together with electricity and/or mechanical energy:

$$EC_{el} = \frac{E}{\eta_{el}} \left(\frac{C_{el} \cdot \eta_{el}}{C_{el} \cdot \eta_{el} + C_h \cdot \eta_h} \right)$$

[18]

For the useful heat coming from energy installations delivering heat together with electricity and/or mechanical energy:

	ĺ	KZR INiG System/8	Cracow, December 2023	Directive 2018/2001
--	---	-------------------	-----------------------	---------------------



$$EC_h = \frac{E}{\eta_h} \left(\frac{C_h \cdot \eta_h}{C_{el} \cdot \eta_{el} + C_h \cdot \eta_h} \right)$$

[19]

where:

- $E_{Ch,el}$ = Total greenhouse gas emissions from the final energy commodity.
- E = Total greenhouse gas emissions of the fuel before end-conversion.
- H_{el} = The electrical efficiency, defined as the annual electricity produced divided by the annual energy input, based on its energy content.
- H_h = The heat efficiency, defined as the annual useful heat output divided by the annual energy input, based on its energy content.
- C_{el} = Fraction of exergy in the electricity, and/or mechanical energy, set to 100 % (C_{el} = 1).
- C_h = Carnot efficiency (fraction of exergy in the useful heat).

The Carnot efficiency, C_h, for useful heat at different temperatures is defined as:

$$C_h = \frac{T_h - T_0}{T_h}$$
[20]

where:

- T_h = Temperature, measured in absolute temperature (kelvin) of the useful heat at point of delivery.
- T_0 = Temperature of surroundings, set at 273,15 kelvin (equal to 0 °C). If the excess heat is exported for heating of buildings, at a temperature below 150 °C (423,15 kelvin),

C_h can alternatively be defined as follows:

 C_h = Carnot efficiency in heat at 150 °C (423,15 kelvin), which is: 0,3546

For the purposes of that calculation, the following definitions apply:

'cogeneration' shall mean the simultaneous generation in one process of thermal energy and electricity and/or mechanical energy;

'useful heat' shall mean heat generated to satisfy an economical justifiable demand for heat,



for heating or cooling purposes;

'economically justifiable demand' shall mean the demand that does not exceed the needs for heat or cooling and which would otherwise be satisfied at market conditions.

4.2.4.3. Overall guidelines referring biofuels, bioliquid and biomass fuels

GHG emissions from energy consumption

At each of the biofuels, bioliquids and production stages, GHG emission is generated in connection with the consumption of energy, both bought and generated by the plant. The energy externally supplied may be in the form of:

- fuel (coal, petroleum oil products, diesel oil, gasoline, natural gas, biomass (also biofuel feedstock, bioliquids));
- electricity from a local energy grid or other supplier;
- heat (commonly as steam) from the nearest available source.

In the case of the calculation of GHG emissions generated in a defined inventory period in connection with using a particular energy source, the following equation is used:

$$C_x = \epsilon_x * F_{ex}$$
[21]

where:

- C_x = quantity of GHG gases (CO_{2eq}) expressed in mass units, resulting from energy consumption in a given period;
- ε_x = quantity of energy used in a given period. If this value is not provided directly, and only the amount of fuel used is known, lower heating values shall be used for calculation of this value. Expressed in MJ;
- F_{ex} = GHG emission factor for fuel, taking into account its production and final consumption (expressed as CO_{2eq} /energy unit). For the calculations, it shall be assumed that complete combustion of the fuel occurred. For the purpose of actual GHG emissions calculations, whenever available, the standard calculation values published on the Commission websites should always be applied.

In Poland, in the case of fossil fuels, factors developed by the National Center for Emission Balancing and Management (KOBiZE) may be used, applied for accounting in trading CO_2 emissions quotas⁶. In cases when biofuels/bioliquids are used as energy fuel, F_{ex} shall be defined according to the methodology provided in this document.

KZR INiG System/8 Cracow, December 2023 Directive 2018/2001



Formula 21 must be used at each stage of biofuel/bioliquid production.

GHG emissions generated for heat production shall be calculated considering fuels and equipment used for the production; this value shall be provided by the supplier.

In case of electricity, EO may use an average value for an individual electricity production plant for electricity produced by that plant, if that plant is not connected to the electricity grid.

4.2.4.4. Emissions from the extraction or cultivation of raw materials, e_{ec} ,

Actual values of emissions from cultivation can only be determined at the origin of the chain of custody.

Regulations of this paragraph refer to biomass, biofuels, bioliquids, biomass fuels.

In accordance with Article 31(4) of Directive (EU) 2018/2001 (REDII), the Commission may by means of implementing acts decide that respective reports from EU Member States or third countries, submitted in accordance with Article 31 paragraphs 2 and 3 contain accurate data for the purposes of measuring the greenhouse gas emissions associated with the cultivation of agriculture biomass feedstock produced in the areas included in such reports for the purposes of Article 29(10). Therefore, only respective values that have been subject to such implementing acts can be used by economic operator and respectively by certifications schemes. In case no such values exist, economic operators in the respective areas can always use either the existing disaggregated default values in Annex V of REDII or actual values, calculated in line with the methodology in part C of the same annex. In the absence of relevant information in those reports, averages can be calculated based on local farming practices, for instance on data of a group of farms, as an alternative to using actual values. When using aggregate values:

- Aggregate GHG values may be calculated for farmers operating as a group in a certain region, and on condition that this takes place in more detail than that of NUTS2 or equivalent;
- The calculation of aggregate values for cultivation shall follow the methodology for e_{ec} described in this section;
- Input data should primarily be based on official statistical data from government bodies if available and of good quality. If unavailable, statistical data published by independent bodies may be used. As a third option, the numbers may be based on scientifically peer-reviewed work, on condition that data used lie within the commonly accepted data range when available. Using actual values gathered from farmers in the form of surveys is also permitted. However, FGP shall ensure that the surveyed sample is representative;

KZR INiG System/8 Cracow, December 2023 Directive 20	018/2001
--	----------



- The data used shall be based on the most recently available information from the above-mentioned sources. The data should be kept updated, unless there is no significant variability of the data over time;
- For fertilizer use, the typical type and quantity of fertilizer used for the crop in the region concerned shall be used;
- If a measured value (as opposed to an aggregated value) for yields is used for the calculation, it is a requirement that a measured value is also used for fertilizer input, and vice versa.

FGP determines validity period of aggregated values. The period shall correspond to the time periods from which the data comes. For example, if aggregated values base on yearly statistical data, the aggregated values are valid for a period of one year. However, it cannot be longer than five years. Verification of aggregated values is performing according to the same rules as verification of actual values.

Emissions from the extraction or cultivation of raw materials, e_{ec} , shall include the sum of all emissions from the extraction or cultivation process itself; from the collection, drying and storage of raw materials; from waste and leakages; and from the production of chemicals or products used in extraction or cultivation. Therefore, total emission from cultivation stage composes of following components:

- The GHG emissions from crop cultivation (field preparation, seeding, fertiliser and pesticide application, harvesting, collection) shall include all emissions from the use of fuels (such as diesel oil, gasoline, heavy fuel oil, biofuels or other fuels) in farm machinery";
- (ii) the production of seeding material for crop cultivation;
- (iii) the production of fertilisers and pesticides;
- (iv) fertiliser acidification and liming application; and
- (v) soil emissions from crop cultivation.

Capture of CO_2 in the cultivation of raw materials shall be excluded.

Estimates of emissions from cultivation and harvesting of forestry biomass may be derived from the use of averages for cultivation and harvesting emissions calculated for geographical areas at national level, as an alternative to using actual values.

Calculation of actual values shall be carried out based on credible and documented data. Also, the calculation method shall be documented in a clear and evident way. Input data for the calculations shall include, firstly: seeds, biomass yield per area unit, biomass parameters (e.g. moisture content), type of fuel and fuel consumption during cultivation and extraction, quanti-

KZR INiG System/8	Cracow, December 2023	Directive 2018/2001



ties and types of fertilizers, plant pesticides, herbicides or other chemicals used, quantities of co-products and other data, depending on specificity of a given production pathway.

The inputs/variables that affect emissions from cultivation will typically include seeds, fuel, fertiliser, pesticide, yield, and N_2O emissions from the field. The short carbon cycle uptake of carbon dioxide in the plants is not taken into account here.

GHG emissions from biomass production are calculated according to the following formula:

$$e_{ec} = e_{seed} + e_{chem} + e_{lim} + e_{field} + e_{mm}$$
[22]

where:

- e_{seed} = GHG emissions from the production of seeding material for crop cultivation,
- e_{chem} = GHG emissions from he production of fertilisers and pesticides,
- e_{lim} = GHG emissions from fertiliser acidification and liming application,
- *e*_{field} = soil emissions from crop cultivation,
- e_{mm} = GHG emissions from the provision of the fuels for farm machinery used,

e_{ec} is expressed as CO_{2eq} per dry mass.

GHG emissions from seeding material

include those incurred during production, storage, and transport of seeds/seedling. Where seeding material is obtained from its own production, the amount of biomass retained as seeding material shall be subtracted from the total biomass production to calculate the net biomass production. The calculation of cultivation emissions from the production of seeding material for crop cultivation shall be based on actual data on the seeding material used. Emission factors for the production and supply of seeding material can be used to account for emissions associated with the production of seeds. The standard values for emission factors set out in Annex IX of *COMMISSION IMPLEMENTING REGULATION (EU) of 14.6.2022 on rules to verify sustainability and greenhouse gas emissions saving criteria and low indirect land-use change-risk criteria* must be used. For other seeds, literature values from the following hierarchy must be used:

- (a) version 5 of JEC-WTW report;
- (b) ECOINVENT database;

KZR INiG System/8 Cracow, December 2023	Directive 2018/2001
---	---------------------



(c) 'official' sources, such as Intergovernmental Panel on Climate Change (IPCC), International Energy Agency (IEA) or governments;

- (d) other reviewed sources of data, such as E3 database, GEMIS database;
- (e) peer-reviewed publications;
- (f) duly documented own estimates.

GHG emissions from chemical fertilisers and pesticides

The emissions from the use of chemical fertilisers and pesticides^f for the cultivation of raw materials shall include all related emissions from the manufacture of chemical fertilisers and pesticides. The amount of the chemical fertilisers and pesticides, depending on the crop, local conditions and farming practices, shall be duly documented. Appropriate emission factors, including upstream emissions, must be used to account for the emissions from the production of chemical fertilisers and pesticides pursuant to Annex IX of COMMISSION IMPLEMENTING REGULATION (EU) of 14.6.2022 on rules to verify sustainability and greenhouse gas emissions saving criteria and low indirect land-use change-risk criteria. If the economic operator knows the factory producing the fertiliser and it falls under the EU Emissions Trading System (ETS), then the economic operator can use the production emissions declared under ETS, adding the upstream emissions for natural gas etc. Transport of the fertilisers shall also be included, using the emissions from transport modes listed in Annex IX of COMMISSION IMPLEMENTING REGULATION (EU) of 14.6.2022 on rules to verify sustainability and greenhouse gas emissions saving criteria and low indirect land-use change-risk criteria. If the economic operator does not know the factory supplying the fertiliser, it should use the standard values provided for in this Annex IX.

These are calculated according to the following formula:

$$e_{chem} = Q_{chem} * F_{chem}$$
[23]

where:

 Q_{chem} = quantity of fertiliser or ag ro-chemical applied per unit of land area, usually expressed in mass,

 F_{chem} = GHG intensity (emission factor) of fertiliser or agro-chemical production and transport, expressed in mass of CO2eq per unit of fertiliser or agro-chemical (usually mass).

^f 'Pesticides' means all plant protection products, including herbicides, insecticides, fungicides, etc.

KZR INiG System/8 Cracow, December 2023 Directive 2018/2001



Emissions from fertiliser acidification and liming application

The emissions from the neutralisation of fertiliser acidification and application of aglime shall account for the CO2 emissions from neutralisation of acidity from nitrogen fertilisers or from aglime reactions in the soil.

(i) Emissions from neutralisation of fertiliser acidification

The emissions resulting from acidification caused by nitrogen fertiliser use in the field shall be accounted for in the emission calculation, based on the amount of nitrogen fertilisers used. For nitrate fertilisers, the emissions from the neutralisation of nitrogen fertilisers in the soil shall be 0.783 kg CO₂/kg N; for urea fertilisers, the neutralisation emissions shall be 0.806 kg CO_2 /kg N.

(ii) Soil emissions from liming (aglime)

The real amount of aglime used shall be duly documented. Emissions shall be calculated as follows:

1. On acid soils, where pH is less than 6.4, aglime is dissolved by soil acids to form predominantly CO_2 rather than bicarbonate, releasing almost all the CO_2 into the aglime (0.44 kg CO_2 /kg $CaCO_3$ equivalent aglime).

2. If soil pH is greater or equal to 6.4, an emission factor of 0.98/12.44 = 0.079 kg CO₂/(kgCaCO₃-equivalent) aglime applied shall be taken into account in the calculation, in addition to the emissions due to the neutralisation of acidification caused by the fertiliser.

3. The liming emissions calculated from actual lime use, calculated in points 1 and 2 above, may be greater than the fertilizer neutralization emissions calculated in (i) if the fertilizer acidification was neutralized by the applied lime. In such a case, the fertilizer neutralization emissions (in (i)) may be subtracted from the calculated liming emissions to avoid that its emissions are counted twice.

The emissions from fertilizer acidification may exceed those attributed to liming. In such a case, the subtraction would result in apparently negative net liming emissions because not all of the fertilizer-acidity is neutralized by aglime but also partly by naturally occurring carbonates. In this case, the net liming emissions shall be counted zero, but the fertilizer-acidification emissions that occur anyway shall be maintained in line with point (i).

If data on actual aglime use is not available, the aglime use recommended by the Agricultural Lime Association shall be assumed. This shall be a function of the type of crop, measured soil pH, soil type and type of liming material. The accompanying CO_2 emissions shall be calculated using points 1 and 2 of the procedure above. However, the subtraction specified in point 3 shall not be applied in this case, since the recommended use of aglime does not include aglime used to neutralize fertilizer applied in the same year, so there is no possible double counting of fertilizer neutralization emissions.

KZK INO System/6 Clacow, Detember 2025 Directive 2010/2001	KZR INiG System/8	Cracow, December 2023	Directive 2018/2001
--	-------------------	-----------------------	---------------------



Soil emissions from crop cultivation (*e*_{field})

An appropriate way to take into account N_2O emissions from soils is the IPCC methodology, including what are described there as both 'direct' and 'indirect' N_2O emissions. The use of disaggregated crop-specific emission factors for different environmental conditions (corresponding to Tier 2 of the IPCC methodology) shall be used to calculate the N_2O emissions resulting from crop cultivation. Specific emission factors for different environmental conditions, soil conditions and different crops should be taken into account. Tier 3, which relies on detailed measurement and/or modelling, is more relevant for the calculation of 'regional' cultivation values than for the calculation of actual values.

KZR INiG requires the use of the GNOC tool to calculate soil N_2O emissions when available (https://gnoc.jrc.ec.europa.eu/).

These are emissions (methane and mostly nitrous oxide) occurring during the cultivation cycle as a result of land management.

Detailed methodology for soil emissions from crop cultivation calculation is described in Annex no 3.

GHG emissions from the provision of the fuels for farm machinery used

Emissions from fuel (diesel oil, gasoline, heavy fuel oil, biofuels, or other fuel) use in agricultural and forest machinery are calculated according to the equation:

$$Fl_{mm} = Q_{mmf} * F_f$$
 [25]

where:

- Fl_{mm} = emissions from use of agricultural and forest vehicles, expressed as CO_{2eq} per unit area per year;
- Q_{mmf} = fuel consumption of agricultural and forest machinery, expressed in units of mass, volume or energy per unit area per year;
- F_t = GHG emission factor from fuel production and consumption, expressed as CO_{2eq} per fuel unit (energy).

The amount of fuel use (Q_{mmf}) in farm machinery shall be duly documented. Appropriate emission factors of the fuels must be used in accordance with Annex IX of COMMISSION IMPLEMENTING REGULATION (EU) of 14.6.2022 on rules to verify sustainability and greenhouse gas emissions saving criteria and low indirect land-use change-risk criteria.

	KZR INiG System/8	Cracow, December 2023	Directive 2018/2001
--	-------------------	-----------------------	---------------------



Certification system of sustainable biofuels,	Issue: 3 rd
biomass fuels and bioliquids production	Date: 19/12/2023
Guidelines for the determination of the life cycle per	Page 27 of 69
unit values of GHG emissions for biofuels, biomass	-
fuels and bioliquids	

Where biofuels are used, the default GHG emissions set out in Directive 2018/2001 must be used.

For the purposes of reporting, these values may be also expressed in relation to the net amount of biomass produced, using the following equation:

$$F_{mm} = \frac{Fl_{mm}}{Y_{bp}}$$
[26]

where:

- F_{mm} = emission from use of agricultural machinery for biomass production, expressed as CO_{2eq} per unit of net biomass produced;
- Y_{bp} = net biomass yield, expressed as quantity of biomass (in units of mass or volume), net of any losses or retained seeding material, per unit of land area per year.

This emission includes also emission generated due to transport of raw material to the first gathering point (collection) and drying.

Emissions from collection:

Emissions from the collection of raw materials include all the emissions resulting from the collection of raw materials and their transport to storage. The emissions are calculated using appropriate emission factors for the type of fuel used (diesel oil, gasoline, heavy fuel oil, biofuels or other fuels).

Biomass drying:

The cultivation emissions shall include emissions from drying before storage as well as from storage and handling of biomass feedstock. Data on energy use for drying before storage shall include actual data on the drying process used to comply with the requirements of storage, depending on the biomass type, particle size, moisture content, weather conditions, etc. Appropriate emission factors, including upstream emissions, shall be used to account for the emissions from the use of fuels to produce heat or electricity used for drying. Emissions for drying include only emissions for the drying process needed to ensure adequate storage of raw materials and does not include drying of materials during processing.

Accounting for emissions for electricity used in farming operations.

When accounting for the consumption of electricity not produced within the fuel production plant, the GHG emissions intensity of the produced and distributed electricity shall be assumed to be equal to the average emission intensity of the produced and distributed electricity in a defined region, which can be at a NUTS2 region or a national level. In case national electric emission coefficients are used, the values from Annex IX shall be used. By way of dero-

KZR INiG System/8	Cracow, December 2023	Directive 2018/2001



gation from this rule, producers may use an average value for an individual electricity production plant for electricity produced by that plant if it is not connected to the electricity grid and sufficient information are available to derive an emission factor.

4.2.4.5. Annual emissions from carbon stock changes caused by land-use change, el

The term "land use change" refers to changes among the six land categories recognised by the IPCC (forest land, grassland, cropland, wetlands, settlements and other land). Cropland and perennial cropland shall be regarded as one land use. Perennial crops are defined as multiannual crops, the stem of which is usually not annually harvested, such as short rotation coppice and oil palm. This means, for example, that a change from grassland to cropland is a land-use change, while a change from one crop (such as maize) to another (such as rapeseed) is not.

In order to determine the carbon stock (CS) per unit of surface area with ascribed values of CS_R and $CS_{A,}$, the following rules should be followed:

- the entire area for which the land carbon stocks are calculated shall have similar:
 - biophysical conditions in terms of climate and soil types;
 - management history in terms of tillage;
 - history of change in carbon stock level in the soil.
- The following is considered a carbon stock at actual land use, CS_A:
 - in the case of a decrease in carbon stock *the estimated equilibrium carbon stock that the land will reach in its new use*;
 - in the case of carbon stock accumulation *the estimated carbon stock after 20 years or when the crop reaches maturity, whichever is the earlier.*

GHG emissions from any land use change that has occurred since 1 January 2008 shall be taken into account in the GHG calculation, according to the methodology in the RED recast Annexes V and VI, and Commission Decision 2010/335/EU of 10 June 2010 (as amended under the RED recast). COMMISSION DECISION of 10 June 2010 on guidelines for the calculation of land carbon stocks for the purpose of Annex V to Directive 2009/28/EC is under review. Any changes will be implemented with immediate effect.

Annual emissions from carbon stock changes caused by land-use change, e_l shall be calculated by dividing total emissions equally over 20 years.

For the calculation of those emissions the following rule shall be applied:

KZR INiG System/8 Cracow, December 2023 Directive 2018/2001



$$e_l = (CS_R - CS_A) \times 3.664 \times 1/20 \times 1/P - e_B^g$$
 [27]

where:

- e₁ is annualised GHG emissions from carbon stock change due to land-use change (measured as mass (grams) of CO₂-equivalent per unit of biofuel energy (mega joules)). "Cropland"^h and "perennial cropland"ⁱ shall be regarded as one land use;
- CS_R the carbon stock per unit area associated with the reference land use (measured as mass (tonnes) of carbon per unit area, including both soil and vegetation). The reference land use shall be the land use in January 2008 or 20 years before the raw material was obtained, whichever was the later;
- CS_A = the carbon stock per unit area associated with the actual land use (measured as mass (tonnes) of carbon per unit area, including both soil and vegetation). In cases where the carbon stock accumulates over more than one year, the value attributed to CS_A shall be the estimated stock per unit area after 20 years or when the crop reaches maturity, whichever is the earlier;
- P = the productivity of the crop (measured as biofuel or bioliquid energy per unit area per year); and
- $e_B = a$ bonus of 29 gCO_{2eq}/MJ biofuel or bioliquid if biomass is obtained from restored degraded land under the conditions provided below.

The bonus of 29 gCO_{2eq}/MJ shall be attributed if evidence is provided that the land:

- a) was not in use for agriculture or any other activity in January 2008; and
- b) severely degraded land, including such land that was formerly in agricultural use;

The bonus of 29 gCO_{2eq}/MJ shall apply for a period of up to 10 years from the date of conversion of the land to agricultural use, provided that a steady increase in carbon stocks as well as a sizable reduction in the erosion phenomena for land falling under (i) are ensured and that soil contamination for land falling under (b) is reduced.

KZR INiG System/8	Cracow, December 2023	Directive 2018/2001

^g Coefficient obtained by dividing molar mass of CO₂ (44.010 g/mol) by molar mass of carbon (12.011 g/mol); amounts to 3.664

^h Cropland as defined by IPCC.

ⁱ Perennial crops are defined as multi-annual crops, the stem of which is usually not annually harvested, e.g. short rotation coppice and oil palm.



Severely degraded land' means land that, for a significant period of time, has either been significantly salinated or presented significantly low organic matter content and has been severely eroded.

The categories referred to in point (b) are defined as follows:

- a) 'severely degraded land' means land that, for a significant period of time, has either been significantly salinated or has presented significantly low organic matter content and has been severely eroded;
- b) 'severely contaminated land' means land that is unfit for the cultivation of food and feed due to soil contamination.

The methodology of annual emission from carbon stock changes specified by the KZR INiG is consistent with the European Commission guidelines. The European Commission developed guidelines for calculating land carbon stock for the purposes of Annex V of the RED, published in the Commission Decision of 10th June 2010.

For the calculation of $CS_{\ensuremath{\text{R/A}}}$ the following formula is used:

$$CS_{A/R} = (SOC + C_{VEG})$$
[28]

where:

 $CS_{A/R}$ = carbon stock per unit of surface area associated with land use (t C /ha)

SOC = soil organic carbon (t C /ha)

 C_{VEG} = vegetation carbon stock above and below ground (t C /ha)

Calculation of SOC

In accordance with Commission Decision 2010/335/EU, for mineral soils organic carbon in the soil is calculated using the following formula:

$$SOC = SOC_{ST} \times F_{LU} \times F_{MG} \times F_{I}$$
[29]

where:

SOC - soil organic carbon (t C /ha);

SOC_{ST} -is standard soil organic carbon in the 0 to 30 cm topsoil layer (t C/ha);

 F_{LU} - land use factor, reflecting the difference between quantity of soil organic carbon in connection with land use forms, and standard soil organic carbon;

KZR INiG System/8 Cracow, December 2023 Directive 2018/2001



 F_{MG} - land management factor, reflecting the difference between quantity of soil organic carbon in connection with basic principle management practice, and standard soil organic carbon;

 F_I - input factor reflecting the difference in soil organic carbon associated with different levels of carbon input to soil compared to the standard soil organic carbon;

The values of SOC_{ST} and F_{LU} , F_{MG} , and F_i used are those provided respectively in Table 1 and Tables 2, 4, 5, and 7 of Commission Decision 2010/335/EU.

Calculation of C_{VEG}

Above- and below-ground vegetation carbon stock (C_{VEG}) may be calculated by two methods:

- application of the formula provided under point 5 of Commission Decision 2010/335/EU; or
- (2) application of corresponding standard values, provided in Tables 9-18 of Commission Decision 2010/335/EU.

Further details concerning the land use change calculation can be found in the example published by the European Commission at https://ec.europa.eu/energy/sites/ener/files/2010_bsc

_example_land_carbon_calculation.pdf.

4.2.4.6. Emission saving from soil carbon accumulation via improved agricultural management e_{sca}

For the purposes of the calculation referred to formula [5], greenhouse gas emissions savings from improved agriculture management, e_{sca} , such as shifting to reduced or zero-tillage, improved crop/rotation, the use of cover crops, including crop residue management, and the use of organic soil improver (e.g. compost, manure fermentation digestate, biochar, etc.), shall be taken into account only if solid and verifiable evidence is provided that the soil carbon has increased or that it is reasonable to expect to have increased over the period in which the raw materials concerned were cultivated while taking into account the emissions where such practices lead to increased fertiliser and herbicide use^j.

^j Measurements of soil carbon can constitute such evidence, e.g. by a first measurement in advance of the cultivation and subsequent ones at regular intervals several years apart. In such a case, before the second measurement is available, increase in soil carbon would be estimated on the basis of representative experiments or soil models. From the second measurement onwards, the measurements would constitute the basis for determining the existence of an increase in soil carbon and its magnitude

KZR INiG System/8	Cracow, December 2023	Directive 2018/2001
-------------------	-----------------------	---------------------



NOTE

- 1. Only measures taken after January 2008 are eligible.
- 2. This point does not apply if disaggregated values for manure are used.

Emission savings from such improvements can be taken into account if evidence is provided that the soil has carbon increased, or solid and verifiable evidence is provided that it can reasonably be expected to have increased, over the period in which the raw materials concerned were cultivated.

E_{sca} is calculated according to the following formula:

$$E_{sca} = (CS_R - CS_A) \times 3.664 \times 10^6 \times 1/n \times 1/P \text{ -e}_{f}$$
[30]

where:

- CS_R = is the mass of soil carbon stock per unit area associated with the reference crop management practice in Mg of C per ha;
- CS_A = is the mass of soil estimated carbon stock per unit area associated with the actual crop management practices after at least 10 years of application in Mg of C per ha;
- *3.664* is the quotient obtained by dividing the molecular weight of CO₂ (44.010g/mol) by the molecular weight of carbon (12.011g/mol) in g CO_{2eq}/g C;
- *n* = *the period* (*in years*) *of cultivation of the crops considered*;
- *P* = the productivity of the crop (measured as biofuel or bioliquid energy (MJ) per ha per year in relation to dry product; and
- e_f = emissions from the increased fertilisers or herbicide use.

The calculation of the actual values of CS_R and CS_A shall be based on measurements of soil carbon stocks. The measurement of CS_R shall be carried out at farm level before the management practice changes in order to establish a baseline, and then the CS_A shall be measured at regular intervals no later than 5 years apart.

The entire area for which the soil carbon stocks are calculated shall have a similar climate and soil type as well as similar management history in terms of tillage and carbon input to soil. If the improved management practices are only applied to part of the farm, the GHG emissions savings can only be claimed for the area covered by them. If different improved management practices are applied on a single farm, a claim of GHG emission savings shall be calculated and claimed individually for each esca practice.

To ensure reduced year-to-year fluctuations in the measured soil carbon stocks and to reduce associated errors, fields that have the same soil and climate characteristics, similar manage-

KZR INiG System/8 Cracow, December 2023 Directive 2018/2001



ment history in terms of tillage and carbon input to soil and that will be subject to the same improved management practice may be grouped, including those fields belonging to different farmers.

After the first measurement of the baseline, the increase in soil carbon can be estimated based on representative experiments or soil models, before a second measurement of the increase in carbon stock is made. From the second measurement onwards, the measurements shall constitute the ultimate basis for determining the actual values of the increase in soil carbon stock.

However, after the second measurement, modelling to enable economic operators to estimate the annual increase in soil carbon stocks may only be permitted until the next measurement if the models used have been calibrated, based on the real values measured.

The FGP that intends to benefit from the e_{sca} emission reduction is obliged to adopt a soil model that will unequivocally confirm the accumulation of carbon in the soil. The FGP is obliged to prepare a detailed procedure describing the way how esca is calculated, monitored, verified and documented (including the frequency of sampling, storage of samples etc).

The FGP can use reliable models: CENTURY, RothC to confirm e_{sca} emissions. However, if the economic operator intends to use other models these models must be approved by the KZR INiG System. Short descriptions of approved models are placed in the annex 2 of documents System KZR INiG/8. What is more, the KZR INiG system publishes information about approved models on its website (model description, model structure, scope (applicability) of the model, simulated gas flows, simulates soil nutrients, model limitations, and others).

The economic operator certified by KZR INiG is entitled to submit a model for approval. After receiving the model submission, the KZR INiG System orders a review of the model by two reviewers. The KZR INIG system requires that the reviewer be an expert in soil science and have at least a doctorate in soil science. To approve the model, two positive reviews of the model and an internal assessment by the KZR INiG System are required. The review should include a basic summary of the model, scope of the model and any limitations or restrictions on its use, summary of input parameters. Reviews are published on the KZR INiG website in two languages: English and national language. The FGP procedures shall provide basic information about the model, the scope of the model and the measures applied in its own farm affecting the accumulation of carbon, including an indication of possible beneficial solutions.

A schedule should be developed and the method of soil sampling for model validation should be described, and records should be kept of all tests carried out.

The results of subsequent tests should be entered into the model and, after the analysis, the impact of the change of cultivation on the accumulation of carbon in the soil should be described.

KZR INiG System/8

Directive 2018/2001



Later, after the analysis of successive real samples and the introduction of research data to the model, a detailed analysis and assessment of the impact of the model used and justification for the selection of the best solutions - good agricultural practices - should be included.

Following procedure shall apply:

Step 1

The EO declares the soil model used and sends it to the KZR INiG System for approval.

Step 2

The model is assessed by two experts in the field of soil science and approved by the KZR INiG System

Step 3

The EO is allowed to use the model and to claim e_{sca} saving until the next planned audit.

Step 4

The CB performs verification of the model during the next planned audit. Verification takes into account conformity with current methodology and correctness of input data.

The models used shall take into account the different soil, climate and field management history to simulate carbon dynamics in soil. The related final actual values that are established based on the soil measurement results, shall be used to adjust the annual claims of emissions savings from soil carbon accumulation via agricultural management (esca), made on the basis of modelling.

To claim emissions savings from soil carbon accumulation via agricultural management (e_{sca}), measurements of soil carbon stocks shall be performed by certified laboratories and samples shall be retained for a period of at least 5 years for auditing purposes.

A long-term commitment by the farmer or economic operator to continue applying the improved management practice for a minimum of 10 years shall be required by KZR INiG in order for GHG emission savings to be taken into account. Such commitment may be implemented as a 5-years renewable commitment.

Failure to meet this criterion will lead to all e_{sca} values of the current year for the farmer or economic operator being added as emissions to the overall GHG emissions of the energy crop delivered, instead of being deducted as a GHG emission savings and a prohibition to include an esca value in the GHG calculations for 5 years, whatever the certification scheme used. If a commitment has been signed in the name of an economic operator on behalf of several farmers and one of these farmers withdraws early, the above-mentioned penalties shall apply only to the farmer concerned and not to all the commitments of the economic operator. The KZR

	KZR INiG System/8	Cracow, December 2023	Directive 2018/2001
--	-------------------	-----------------------	---------------------



INiG enforces the penalties and dully informs all other voluntary schemes as well as to publish this information on its website and included it in the annual activity reports to be sent to the Commission.

In addition, a continuous minimum period of 3 years for the application of the improved management practice shall be required before a claim can be made.

The maximum possible total value of the annual claim of emission savings from soil carbon accumulation due to improved agricultural management (esca) shall be capped to 45 g CO_2eq/MJ biofuel or bioliquid for the entire period of application of the E_{sca} practices if biochar is used as organic soil improver alone or in combination with other eligible e_{sca} practices. In all other cases, the cap referred to above shall be 25 g CO_2eq/MJ biofuel or bioliquid for the e_{sca} practices.

Primary producers or economic operators, who are already engaged in eligible e_{sca} practices and have made respective E_{sca} claims before the entry into force of this document, may apply a cap of 45 g CO₂eq/MJ biofuel or bioliquid in a transition period until the first measurement of the carbon stock increase is made at the 5th year. In such a case, the measured carbon stock increase at the 5th year will become a cap for the annual claims to be made in the following period of 5 years. If the first measurement of the carbon stock increase at the 5th year shows higher total annual carbon stock increase, compared to the annual claims made, the annual difference can be claimed by primary producers or economic operators in subsequent years to compensate for lower carbon stock increases. Respectively, if the first measurement of the carbon stock increase at the 5th year shows lower total annual soil carbon stock increase, compared to the annual claims made, the annual difference has to be deducted accordingly by farmers or economic operators from their claims in the subsequent five years.

If the application of eligible improved agricultural management practices (e_{sca}) started in the past but no previous E_{sca} claims were made, annual retroactive E_{sca} claims can be made but for no longer than 3 years prior to the moment of e_{sca} certification. The economic operator shall be obliged to provide adequate evidence about the start of the application of the improved farming practices. In such a case, the estimate of the CSR value can be based on a comparative measurement of a neighbouring or other field with similar climatic and soil conditions as well as similar field management history. If there is no available data from such a field, the CSR estimated value can be based on modelling. In that case, a first measurement shall be done immediately, at the moment of commitment. The next measurement of carbon stock increase will have to be made 5 years later.

The increased emissions resulting from the increased fertilisers or herbicide use due to the application of improved agricultural practices, shall be considered. For this purpose, adequate evidence shall be provided on the historic use of fertilisers or herbicide that shall be counted as the average for the three years before the application of the new agricultural practices. The contribution of nitrogen fixation crops used to reduce the need for additional fertilisers can be considered in the calculations.

KZR INiG System/8	Cracow, December 2023	Directive 2018/2001



The following rules shall be applied to sampling:

1. Representative sampling method:

(a) sampling shall be made for each plot or field;

(b) at least one grab sample of 15 well distributed sub-samples per every 5 hectares or per field, whichever is smaller (taking into account the heterogeneity of the plot's carbon content), shall be taken;

(c) smaller fields with same climatic conditions, soil type, reference farming practice, and esca practice can be grouped;

(d) sampling shall be done either in spring before soil cultivation and fertilisation or in autumn, a minimum of 2 months after harvest;

(e) direct measurements of soil carbon stock changes shall be taken for the first 30 cm of soil;

(f) the points of the initial sampling to measure the baseline of soil carbon stocks shall be used under identical field conditions (especially soil moisture);

(g) The sampling protocol shall be well documented.

2. Measurement of the soil carbon content:

(a) soil samples shall be dried, sieved, and if necessary grounded;

- (b) if the combustion method is used, inorganic carbon shall be excluded.
- 3. Determination of dry bulk density:

(a) changes in bulk density over time shall be taken into account;

(b) bulk density should be measured using the tapping method, that is to say by mechanically tapping a cylinder into the soil, which greatly reduces any errors associated with bulk density measurement;

(c) if the tapping method is not possible, especially with sandy soils, a reliable method shall be used instead;

(d) samples should be oven-dried prior to weighing.

The application of the above methodology on e_{sca} and the calculation of the actual GHG emissions values shall be duly verified by certification bodies and documented in audit reports. KZR INiG will include detailed statistical information and qualitative feedback on the implementation of the e_{sca} methodology in the annual activity reports to be submitted to the Commission.

KZR INiG System/8 Cracow, December 2023	Directive 2018/2001	
---	---------------------	--



If applied, the e_{sca} value is transferred throughout the supply chain, expressed in kg CO₂eq/dry tone.

4.2.4.7. Emissions from processing, e_p

These include emissions from: the processing itself; from waste/residues and leakages; and from the production of chemicals or products used in processing including the CO_2 emissions corresponding to the carbon contents of fossil inputs, whether or not actually combusted in the process.

Actual values of emissions from processing can only be determined if emissions of all processing steps are recorded and transmitted through the chain of custody.

Emissions from processing shall include emissions from drying of interim products and materials where relevant.

Where a biomass fuel production process produces, in combination, the fuel for which emissions are being calculated and one or more other products ('co-products'), greenhouse gas emissions shall be divided between the fuel or its intermediate product and the co-products in proportion to their energy content (determined by lower heating value in the case of coproducts other than electricity and heat). The greenhouse gas intensity of excess useful heat or excess electricity is the same as the greenhouse gas intensity of heat or electricity delivered to the biomass fuel production process and is determined from calculating the greenhouse gas intensity of all inputs and emissions, including the feedstock and CH₄ and N₂O emissions, to and from the cogeneration unit, boiler or other apparatus delivering heat or electricity to the biomass fuel production process. For the purposes of this calculations, the emissions to be divided shall be $e_{ec} + e_1 + e_{sca} +$ those fractions of e_p , e_{td} , e_{ccs} and e_{ccr} that take place up to and including the process step at which a co-product is produced. If any allocation to co-products has taken place at an earlier process step in the life cycle, the fraction of those emissions assigned in the last such process step to the intermediate fuel product shall be used for those purposes instead of the total of those emissions. In the case of biogas and biomethane, all coproducts shall be taken into account for the purposes of that calculation. No emissions shall be allocated to wastes and residues. Co-products that have a negative energy content shall be considered to have an energy content of zero for the purposes of the calculation. Wastes and residues, including tree tops and branches, straw, husks, cobs and nut shells, and residues from processing, including crude glycerine (glycerine that is not refined) and bagasse, shall be considered to have zero life-cycle greenhouse gas emissions up to the process of collection of those materials irrespectively of whether they are processed to interim products before being transformed into the final product. In the case of biomass fuels produced in refineries, other than the combination of processing plants with boilers or cogeneration units providing heat and/or electricity to the processing plant, the unit of analysis for the purposes of this calculation shall be the refinery. In the case of cogeneration of electricity and heat, the calculation is performed as described beneath:

	KZR INiG System/8	Cracow, December 2023	Directive 2018/2001
--	-------------------	-----------------------	---------------------



Certification system of sustainable biofuels,	Issue: 3 rd
biomass fuels and bioliquids production	Date: 19/12/2023
Guidelines for the determination of the life cycle per	Page 38 of 69
unit values of GHG emissions for biofuels, biomass	_
fuels and bioliquids	

Where a cogeneration unit – providing heat and/or electricity to a fuel production process for which emissions are being calculated – produces excess electricity and/or excess useful heat, the greenhouse gas emissions shall be divided between the electricity and the useful heat according to the temperature of the heat (which reflects the usefulness (utility) of the heat). The useful part of the heat is found by multiplying its energy content with the Carnot efficiency, C_h , calculated as follows:

$$C_h = \frac{T_h - T_0}{T_h}$$
[31]

where:

 T_h =Temperature, measured in absolute temperature (kelvin) of the useful heat at point of delivery.

T₀ =Temperature of surroundings, set at 273,15 kelvin (equal to 0 $^{\circ}$ C)

If the excess heat is exported for heating of buildings, at a temperature below 150 $^{\circ}$ C (423,15 kelvin), C_h can alternatively be defined as follows:

C_h=Carnot efficiency in heat at 150 °C (423,15 kelvin), which is: 0,3546

For the purposes of that calculation, the actual efficiencies shall be used, defined as the annual mechanical energy, electricity and heat produced respectively divided by the annual energy input.

Definitions of "cogeneration", "useful heat", "economically justifiable demand" are placed in the document *KZR INiG System* /2.

Actual values for emissions from processing steps (e_p in the methodology) in the production chain must be measured or based on technical specifications of the processing facility.

When the range of emissions values for a group of processing facilities to which the facility concerned belongs is available, the most conservative number of that group shall be used.

In the case of the **production stage**, given possible savings of GHG emissions and high traceability of production processes, and exact measurements of GHG intensity of both equipment and raw material, it is ultimately recommended to use actual values.

In order to standardize the applicable methodology, some common assumptions shall be made, intended for general use by all economic operators involved in biofuel and bioliquid generation and distribution. It would not seem necessary to include in the calculation inputs

KZR INiG System/8 Cracow, December 2023 Directive 2018/2001



which will have little or no effect on the result, such as chemicals used in small amounts in processing. Values of GHG emission savings are rounded to the nearest percentage point.

Emissions from fuel use (heating fuels) at the processing stage are calculated according to equation [21].

Calculation of the GHG emission savings of FAME

Biodiesel derived by transestrification of fats with methanol (FAME) are regarded in the Renewable Energy Directive as being 100% of renewable origin. Similar to other inputs, the carbon footprint of the methanol used in the in estrification process needs to be taken into account in the calculation of the GHG emission intensity of the biofuel. This approach has been used in the calculation of the default values. In the case of conventional methanol in the original RED calculations, 0.0585 MJ of methanol was used per MJ of FAME produced, with an emissions factor of 99.57 g CO2eq per MJ of methanol. This factor is included along with those for other inputs in the list of standard values published on the Commission's website.

4.2.4.8. Emissions from transport and distribution, etd

Actual values of emissions from transport can only be determined if emissions of all transport steps are recorded and transmitted through the chain of custody. Economic operators will only be able to use actual values for transport if emissions of all relevant transport steps are taken into account. Therefore, in case no information on actual transport emissions is available at a stage where transport emissions should have occurred, the calculation of actual transport emissions cannot be considered as an option.

These shall include emissions from transport and storage of raw and semi-finished materials and from the storage and distribution of finished materials. This parameter also includes emissions from depots and filling stations. Emissions from on-farm transport and distribution allocated to crops cultivation or raw material extraction shall not be included; they shall instead be covered by 4.2.4.1. Calculation of transport stage starts from first gathering point (first warehouse when material is stored).

Emissions generated at this stage shall be calculated according to equation:

$$F_t = \sum (F_f i \cdot Q s_t i) D_t$$
[32]

where:

KZR INiG System/8 Cracow, December 2023 Directive 2018/2001



- F_{fi} emission factor for production and use of ith fuel expressed as CO_{2eq} per fuel unit (energy);
- Qs_ti consumption of ith fuel per unit travelled and per unit of product transported (energy content). In the case when it is used, the value takes into account the fuel used for empty back-haul, excluding situations when given means of transport have been used for other purposes;
- Dt distance covered by given means of transport, expressed in unit travel.

 F_{td} value is divided by transported weight expressed in dry tone.

For liquefied NG or biomethane, jec well-to-tank report v5 is available at EC website^k. There are available calculations for both the options of liquefaction for sea transport and at the refueling station. Please note that these Figures may be reviewed upwards as a result of the upcoming update of Annexes V and VI of RED II in order to take fully into account the real Fugitive emissions. The assumed process for methane liquefaction is described for example in the "CBM" excel sheet, in any XXLGX pathway (for example OWLG1 in cell B83). If no actual data is available, the Electricity and LPG consumption (OWLG1, cell E69 and E70) can be used and multiplied by their emission factors. For the electricity emission factors, the values from annex IX the IR on sustainability certification can be used.

With respect to gas losses use of the Oil & Gas Methane Partnership (OGMP) methodology is required. OGMP 2.0 Level 3 or higher should be used for this purpose¹. However, as a minimum the default value of 0.17 g CH₄/MJ NG shall be applied^m.

Emission occurring during transport and distribution of final fuel shall be added to the total GHG emission. Disaggregated default values listed in annex 1 may be used. Please note that the RED II provides DDV for transport covering all transport stages and DDV only for transport and distribution of final fuels. In case of performing actual GHG emission calculation, DDV for transport and distribution of final fuel shall be added.

Please note that, the emissions at the fuel depot need to be included. Emissions at the depot and filling station both relate to electricity usage. The following values for electricity consumption at depots and filling stations can be applied.

• Depot: 0.00084 MJ/MJ fuel

^m <u>https://op.europa.eu/en/publication-detail/-/publication/7d6dd4ba-720a-11e9-9f05-01aa75ed71a1</u>

KZR INiG System/8 Cracow, December 2023 Directive 2018/2001	
---	--

k JRC Publications Repository - JEC Well-to-Tank report v5 (europa.eu)

¹ <u>https://ogmpartnership.com/guidance-documents-and-templates/</u>



• Filling station: 0.0034 MJ/MJ fuel

The associated GHG emissions shall be calculated using the national level emission factors, as set out in Annex IX of the Implementation Regulation 2022/996.

Biomethane loses occurring during transport via pipeline shall be added to the emission calculated in the life cycle. Standard industry factors are to be applied (see document System KZR INiG/1). For gas losses, the 2019 report which contains the calculations to obtain the default values in RED II contains an emission factor of 0.17 g CH4/MJ NG supplied.

4.2.4.9. Emissions from the fuel in use, e_u

These shall be taken to be zero for biofuels and bioliquids.

For the co-processed fuel, only the biogenic component is considered to be zero.

Emissions of non-CO₂ greenhouse gases (N_2O and CH_4) of the fuel in use shall be included in the e_u factor for bioliquids.

4.2.4.10. Emission savings from carbon capture and geological storage e_{ccs} , Emission savings from carbon capture and replacement, e_{ccr}

Emission savings from carbon capture and geological storage that have not already been accounted for in e_p shall be limited to emissions avoided through the capture and sequestration of emitted CO₂ directly related to the extraction, transport, processing and distribution of fuel if stored in compliance with Directive 2009/31/EC of the European Parliament and of the Council.

Emission savings from carbon capture and geological storage e_{ccs} can only be taken into account if there is valid evidence that CO_2 was effectively captured and safely stored. If the CO_2 is directly stored it should be verified whether the storage is in good condition and that leakages are non-existent.

The KZR INiG System participant's documentation shall include at least the following information:

- > The purpose for which the captured CO_2 is used;
- > The origin of the CO_2 that is replaced;
- > The origin of the CO_2 that is captured;
- > Information on emissions due to capturing and processing of CO₂.

KZR INiG System/8 Cracow, December 2023 Directive 2018/2001



The above-mentioned information is subject to audit. Operators using the captured CO_2 should state how the CO_2 that is replaced was previously generated and declare, in writing, that due to the replacement, emissions of that quantity are avoided. The evidence must enable auditors to verify whether the requirements of Directive 2018/2001 are met, including whether er emissions are actually avoided.

A good example of a replacement which can be expected to avoid CO_2 emissions is the case where the CO_2 that is replaced was previously produced in a dedicated process aimed at CO_2 production.

Emission savings from carbon capture and replacement shall be related directly to the production of biofuel or bioliquid they are attributed to and shall be limited to emissions avoided through the capture of CO_2 of which the carbon originates from biomass, and which is used to replace fossil-derived CO_2 used in commercial products and services. The emission saving is expressed in gCO₂eq/MJ. Reducing GHG emissions is assigned only to biofuels, must relate to the production of biofuels from which GHG emissions comes from. If many biofuels come from the same process, the reduction will be allocated equally to all biofuels. If the CO_2 is not captured continuously, it might be appropriate to deviate from this approach and to attribute different amounts of savings to biofuels obtained from the same process. However, in no case should a higher amount of savings be allocated to a given batch of biofuel than the average amount of CO_2 captured per MJ of biofuel in a hypothetical process where all of the CO_2 stemming from the production process is captured.

Both CCR and CCS processes require energy for capture, transport and, in the case of CCS, compression of CO_2 , causing additional GHG emissions to the atmosphere (unless the energy used comes from renewable sources or from fuels not containing carbon). So, the capture of CO_2 originating from biomass processing does not reduce the total GHG emission. In order to reduce CO_2 emission effectively, emissions generated during the capture and storage (replacement) processes shall also be stored, if possible. In such a case, only the avoided CO_2 emission is considered and not the amounts actually stored in deep geological structures.

 CO_2 captured is the sum of (A) CO_2 produced by the process without capture plus (B) the extra CO_2 generated by the capture process, multiplied by the efficiency factor of the capture process.

CO₂ captured shall be calculated according to equation:

$$CO_{2cap} = \frac{CO_{2ori} \cdot \eta_{cap}}{1 - F_{cap} \cdot \eta_{cap}}$$
[33]

where:

 CO_{2cap} - is the total mass of CO_2 captured, expressed in mass units CO_{2eq} .

		KZR INiG System/8	Cracow, December 2023	Directive 2018/2001
--	--	-------------------	-----------------------	---------------------



- CO_{2ori} is the mass of CO_2 produced by the process without capture, expressed in mass units $CO_{2eq.}$
- η_{cap} is the efficiency of the capture process (CO₂ produced / CO₂ captured);
- F_{cap} is the GHG emission factor of the capture process, in mass of CO₂eq per mass of CO₂ captured. F_{cap} includes all kind of GHG emission originating from the capture (fuels, input materials, others).

This equation can be solved as long as $F_{cap} \ge \eta_{cap}$ is less than 1 (i.e. as long as the capture process produces less CO₂ than it captures).

The total CO_2 produced (CO_2 pr) equals CO_2 captured divided by the capture efficiency. The CO_2 avoided is:

$$CO_{\mathbf{z}av} = CO_{\mathbf{z}ori} - (CO_{\mathbf{z}pr} - CO_{\mathbf{z}cap}) = CO_{\mathbf{z}ori} - CO_{\mathbf{z}cap} \cdot \frac{1 - \eta_{cap}}{\eta_{cap}}$$

$$(34)$$

where:

 CO_{2av} = net mass of CO_2 "avoided" i.e. not emitted, expressed in mass units CO_{2eq} ;

 CO_{2cap} = total mass of CO_2 captured, expressed in mass units CO_{2eq} ;

 CO_{2ori} = mass of CO_2 produced by the process without capture, expressed in mass units $CO_{2eq;}$ η_{cap} = efficiency of the capture process (CO₂ produced / CO₂ captured).

 CO_2 emissions from transport and storage operations are proportional to CO_{2cap} and are not usually captured, further reducing CO_{2av} .

The final equation reads:

$$CO_{2av} = CO_{2ori} - CO_{2cap} \cdot \left(\frac{1 - \eta_{cap}}{\eta_{cap}} - F_{tr} - F_{st}\right)$$
$$= CO_{2ori} \left(\frac{1 - \eta_{cap}}{1 - F_{cap} \cdot \eta_{cap}}\right) \cdot \left(\frac{1 - \eta_{cap}}{\eta_{cap}} - F_{tr} - F_{st}\right)$$
[35]

where:

CO2av - is the net mass of CO2 "avoided" i.e. not emitted, expressed in mass units CO2eq

	KZR INiG System/8	Cracow, December 2023	Directive 2018/2001
--	-------------------	-----------------------	---------------------



CO_{2cap} - is the total mass of CO₂ captured, expressed in mass units CO_{2eq};

- CO_{2ori} is the mass of CO_2 produced by the process without capture, expressed in mass units $CO_{2eq;}$
- η_{cap} is the efficiency of the capture process (CO₂ produced / CO₂ captured);
- F_{cap} is the GHG emission factor of the capture process, in mass of CO₂eq per mass of CO₂ captured. F_{cap} includes all kind of GHG emission originating from the capture (fuels, input materials, others);
- F_{tr} is the GHG emission factor for CO_2 transport, in mass of CO_2 eq per mass of CO_2 transported;
- Fst is the GHG emission factor for CO2 storage, in mass of CO2eq per mass of CO2 stored.

Next

 CO_{2av} is referred to the amount of biofuel:

$$CCR = \frac{CO_{aav}}{Q_{bf} \cdot LHV_{bf}}$$
[36]

$$CCS = \frac{CO_{aav}}{Q_{bf} \cdot LHV_{bf}}$$
[37]

where:

- CO_{2av} is the net mass of CO₂ "avoided" i.e. not emitted, expressed in mass units CO_{2eq;}
- Q_{bf} mass of biofuel, expressed in mass unit;
- LHV_{bf} lower heating value of biofuel, expressed as energy unit per mass unit.

4.3. Biofuels/bioliquids partially originating from renewable sources

Biofuels and bioliquids also include types that only partly consist of substances originating from renewable sources, e.g. ethyl-tert-butyl ether (ETBE). For some of them, Annex III to the RED defines the proportions in which the fuel may be considered a fuel originating from renewable sources, for the purposes stated in this Directive. In cases where a given type of fuel is not listed in Annex III, particularly if the biofuel is produced in a flexible production

KZR INiG System/8 Cracow, December 2023 Directive 2018/2001



process (not always ensuring control over constant proportions of components from various sources in the individual supplies), a method analogous to that used to calculate electricity produced in plants powered with mixed fuel may be applied successfully. The method is such that the share of each energy source is calculated based on its energy content. Some specific technological aspects should be taken into account also. The proportions in which the fuel may be considered a fuel originating from renewable sources may be also determined based on reliable documents such as official governments documents issued by MS. For the purposes of meeting the sustainability criteria regarding GHG emission savings, **part of the fuels originating from renewable sources has to meet an appropriate threshold of GHG emission savings. For some biofuels, such as ETBE, tables 3-11 give default values (disaggregated default values).**

4.4. Allocation of GHG emissions to co-products and waste/residues

In the production process, co-products, waste, and residues form besides the main product. Hence there is a need to define allocation rules, or allocation of GHG emission intensities, to the product groups mentioned above. Emission inventory for allocation shall also take into account all operations necessary for disposal or utilization, so that they leave the system without burdening with GHG emission. This is why the emissions value for the stage of collection of raw material-waste/residues is considered zero.

GHG emissions are allocated between the main product (biofuel, processed biomass, processed biomass for biofuels production) and co-products, based on the energy content of the individual streams, according to the equation:

$$C_i = C_t * Q_i * \frac{LHV_i}{\Sigma(Q_i * LHV_i)}$$
[38]

where:

 C_t = total GHG emissions incurred in the production process, up to separation of products, *expressed in mass units CO*_{2eq}

 C_i = amount of C_t allocated to stream *i*, expressed in mass units CO_{2eq}

 Q_i = amount of stream *i* produced, expressed in energy units

LHV_i = lower heating value of stream *I*, *expressed in energy units per mass unit*.

In applying this rule, the lower heating value used shall be that of the entire (co-)product, not just the dry fraction of it.

		KZR INiG System/8	Cracow, December 2023	Directive 2018/2001
--	--	-------------------	-----------------------	---------------------



Certification system of sustainable biofuels,
biomass fuels and bioliquids productionIssue: 3rdDate: 19/12/2023Date: 19/12/2023Guidelines for the determination of the life cycle per
unit values of GHG emissions for biofuels, biomass
fuels and bioliquidsPage 46 of 69

When heating and cooling are co-generated with electricity, emissions shall be allocated between heat and electricity, irrespective if the heat is used for actual heating purposes or for cooling.ⁿ

Co-products

Where a fuel production process produces, in combination, the fuel for which emissions are being calculated and one or more other products (co-products), greenhouse gas emissions shall be divided between the fuel or its intermediate product and the co-products in proportion to their energy content (determined by lower heating value in the case of co-products other than electricity and heat). The greenhouse gas intensity of excess useful heat or excess electricity is the same as the greenhouse gas intensity of heat or electricity delivered to the fuel production process and is determined from calculating the greenhouse intensity of all inputs and emissions, including the feedstock and CH_4 and N_2O emissions, to and from the cogeneration unit, boiler or other apparatus delivering heat or electricity to the fuel production process. An example is the production of ethanol from corn, where through the use of wet grinding, such products as maize syrup, maize oil, maize gluten powder, and maize gluten fodder are obtained, as well as other food products such as vitamins and amino acids. These products may be used as feed for animals (e.g. DDGS – *Dried Distiller's Grains with Solubles*). Emissions are allocated to these products too. No GHG is allocated to waste/residue produced in the process.

In cases where co-products are taken into account in calculations, the emissions to be divided shall be $e_{ec} + e_l + e_{sca} +$ those fractions of e_p , e_{td} , e_{ccs} , and e_{ccr} that take place up to and including the process step at which a co-product is produced. If any allocation to co-products has taken place at an earlier process step in the life cycle, the fraction of those emissions assigned in the last such process step to the intermediate fuel product shall be used for those purposes instead of the total of those emissions.

In the case of biofuels and bioliquids, all co-products shall be taken into account for the purposes of that calculation. No emissions shall be allocated to wastes and residues. Co-products that have a negative energy content shall be considered to have an energy content of zero for the purposes of the calculation.

Wastes and residues, including tree tops and branches, straw, husks, cobs and nut shells, and residues from processing, including crude glycerine (glycerine that is not refined) and bagasse, shall be considered to have zero life-cycle greenhouse gas emissions up to the process of collection of those materials irrespectively of whether they are processed to interim products before being transformed into the final product.

 $^{^{}n}$ Heat or waste heat is used to generate cooling (chilled air or water) through absorption chillers. Therefore, it is appropriate to calculate only the emissions associated to the heat produced, per MJ of heat, irrespectively if the end-use of the heat is actual heating or cooling via absorption chillers

KZK INIO System/8 Cracow, December 2025 Directive 2018/2001	KZR INiG System/8	Cracow, December 2023	Directive 2018/2001
---	-------------------	-----------------------	---------------------



In the case of fuels produced in refineries, other than the combination of processing plants with boilers or cogeneration units providing heat and/or electricity to the processing plant, the unit of analysis for the purposes of the calculation of allocation, shall be the refinery.

Allocation of emissions to the individual products shall be applied directly at this stage of the production process, during which biofuel, bioliquid (or intermediate product), or co-product (provided it is suitable for storage or commerce) are produced.

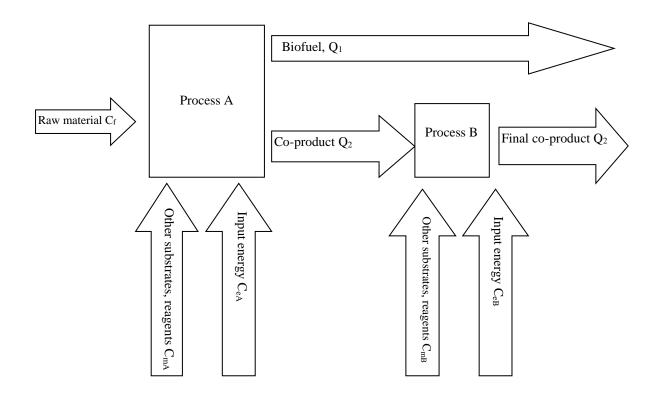
Allocation of GHG emissions to the individual products and co-products may be carried out at individual stages of the process in the plant, followed by further processing in the next stages of the production chain, for each of the products. However, if the product's or co-product's processing at later stages remains directly related (energy or material feedback loops) to any of the previous processing stages (e.g. turning back of the product stream in a given process), emissions allocations shall be attributed at the moment that each of the products reaches a point in which the next processing stages are no longer connected by material or energetic feedback loops to any earlier processing stages (GHG emissions are not allocated to the stream of product being turned back in the process).

Methodology of allocation of GHG emissions to the product and co-product, in cases where the latter undergoes further processing, is shown schematically in the Figure 2. Figure 3 shows the allocation between biofuels/bioliquids (or intermediates) and co-products with feedback loops.

KZR INiG System/8	Cracow, December 2023	Directive 2018/2001



Fig.2 Methodology of allocation of GHG emissions



Total GHG emissions from Process A (including emissions allocated to input energy), *expressed in mass units* CO_{2eq} :

$$C_{tA} = C_f + C_{mA} + C_{eA}$$
 [39]

Total GHG emissions from Process B (including emissions allocated to input energy), *expressed in mass units CO*_{2eq}:

$$C_{tB} = C_{mB} + C_{eB}$$
 [40]

GHG emissions allocated to Stream 1 (biofuel/bioliquid), expressed in mass units CO2eq:

$$C_1 = C_{tA} * Q_1 * LHV_1 / (Q_1 * LHV_1 + Q_2 * LHV_2)$$
 [41]

GHG emissions allocated to Stream 2 (co-product), expressed in mass units CO2eq:

$$C_2 = C_{tA} * Q_2 * LHV_2 / (Q_1 * LHV_1 + Q_2 * LHV_2)$$
[42]

KZR INiG System/8 Cracow, December 2023 Directive 2018/2001



Total emissions allocated to the co-product stream: $C_2 + C_{tB}$

where:

 $C_{tA/B}$ = the total GHG emissions from Process A/B (including emissions allocated to input energy), expressed in mass units CO_{2eq}

 C_{f} = the emissions associated with feedstock, expressed in mass units CO_{2eq}

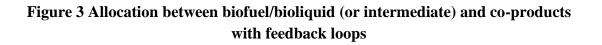
 $C_{mA/B}\,$ = the emissions associated with other materials (Process A or B), expressed in mass units CO_{2eq}

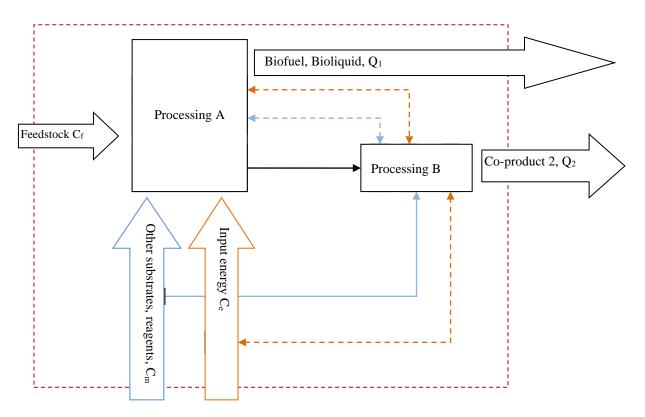
 $C_{eA/B}\,$ = the emissions associated with energy (A process or B), expressed in mass units CO_{2eq}

 $C_{1 \text{ or}2}$ = GHG emissions allocated to Stream 1 or 2, expressed in mass units CO_{2eq}

 $Q_{1/2}$ = quantity of Product 1/2, expressed in mass units

 $LHV_{1/2}$ = lower heating value of Product 1/2, expressed as energy units per mass unit





Total GHG emissions associated with all inputs: $C_t = C_f + C_m + C_e$

KZR INiG System/8 Cracow, December 2023 Directive 2018/2001



GHG emissions allocation to Biofuel/Bioliquid: $C_1 = C_t *Q_1 *LHV_1/(Q_1 *LHV_1+Q_2 *LHV_2)$ GHG emissions allocation to Co-product: $C_2 = C_t *Q_2 *LHV_1/(Q_1 *LHV_1+Q_2 *LHV_2)$

where:

- C_t = Total GHG emissions associated with all inputs, expressed in mass units CO_{2eq} ;
- C_1 = GHG emissions allocation to Biofuel/Bioliquid, expressed in mass units CO_{2eq} ;
- C_2 = GHG emissions allocation to Co-product, expressed in mass units CO_{2eq} ;
- C_{f} = emissions associated with feedstock, expressed in mass units CO_{2eq} ;
- C_m = emissions associated with other materials, expressed in mass units CO_{2eq} ;
- C_e = emissions associated with energy, expressed in mass units CO_{2eq} ;
- $Q_{1/2}$ = quantity of Product 1/2, expressed in mass units;

 $LHV_{1/2}$ = lower heating value of Product 1/2, expressed as energy units per mass unit.

Co-processing

The emission allocation procedure shall correspond with the character of the raw material. Some of GHG emission components (e.g. those due to reagents, chemicals, production, delivery and combustion of processed fuel) are not directly connected with a given raw material, while the component generated by fuels produced within the plant or associated with chemical reactions occurring in the biomass, may be allocated to the individual raw material streams.

Given that, in cases of the biological origin of the fuel, CO_2 emissions generated from combustion of the fuel are not taken into account, it shall be assumed that these emissions amount to zero. However, it is necessary to take into account emitted nitrogen oxides and methane, converted to CO_2 equivalent.

The quantity of co-processed biofuel is determined according to the KZR INiG System/7.

Waste and residues

Waste from processing, and agriculture crop residue, including straw, husks, cobs and nutshells, and residue formed in other processing operations, including crude glycerine (glycerine that is non-refined), are considered to have zero life cycle GHG emissions up to the process of collection of those materials. No emissions shall be allocated to agricultural crop residues, residues or wastes, since they are considered to have zero emissions until the point of their collection. Similarly, when these materials are used as feedstock, they start with zero emissions at the point of collection.

KZR INiG System/8 Cracow, December 2023 Directive 2018/2001



For the determination of the GHG emission savings value for a given biofuel, knowledge of the total GHG emissions generated in the life cycle of this product is necessary. Therefore, the intensity level of GHG emissions shall be determined at every stage by every economic operator handling biomass/processed biomass for energy purposes. Given the large diversification in operational activities of individual economic operators, there will be differences in the scope of data, the operation taken into account, and the units in which the calculations will be carried out. Table 1 below gathers the most important elements pertaining to the calculations of GHG emissions at every stage.

Production stage	GHG emissions	Reference to system document	Unit	Subject
Land-use	Carbon stock change Soil degradation	KZR INiG System /4/, KZR INiG/ System 5/ KZR INiG System /8/ p.4.2	kg CO _{2eq} /t of biomass (dry tonne)	F
Biomass production	Emissions from usage of fertilizers and plant pesticides Emission from usage of agricultural machinery Field emission	<i>KZR INiG System</i> /8/ p.4.2, p.4.4	kg CO _{2eq} /t of biomass (dry tonne)	Farmer
Biomass purchase, brokerage	Emissions from biomass purification and storage processes	<i>System KZR</i> <i>INiG/8/</i> p.4.2, p.4.4	kg CO2/t of biomass (dry tonne)	First gathering point, Broker
	Emissions from biomass transport	<i>System KZR</i> INiG/8/ p.4.2	kg CO ₂ /t of biomass (dry tonne)	Broker
Biomass processing	Emissions introduced with reagents Emissions from processes and operations	System KZR INiG/8/ p.4.2, p.4.4	kg CO _{2eq} /t of biomass (dry tonne) or g CO _{2eq} /MJ of energy contained in the biofuel	Intermediate producer
Biofuel/bioliquid production	Emissions introduced with reagents Emissions from processes and activities	<i>System KZR</i> <i>INiG/8/</i> p.4.2, p.4.3, p.4.4	g CO _{2eq} /MJ of energy contained in the biofuel	Biofuel/ bioliquid producer

Table 1 – Basic elements of GH	G emissions calculation at different stages
Tuble 1 Duble clements of GIT	s emissions culculation at anter ent stages

KZR INiG System/8	Cracow, December 2023	Directive 2018/2001
Refer in the by stellar o		Directive 2010/2001



Certification system of sustainable biofuels,	Issue: 3 rd
biomass fuels and bioliquids production	Date: 19/12/2023
Guidelines for the determination of the life cycle per	Page 52 of 69
unit values of GHG emissions for biofuels, biomass	-
fuels and bioliquids	

Production stage	GHG emissions	Reference to system document	Unit	Subject
Heat/Power plant	Emissions from the fuel in use.	System KZR INiG/8/ 4.2.4.7.	gCO2eq/MJ	Heat/Power plant

NOTE

Economic operators are only allowed to use actual values after the ability to conduct such a calculation according to the GHG emissions calculation methodology has been verified by an auditor.

4.5. Adjusting GHG emissions estimates throughout the chain of custody

Whenever actual values are calculated at each step of the chain of custody, the additional emissions from transport and/or processing need to be added to e_p and/or e_{td} , respectively.

Whenever a processing step yields co-products, emissions need to be allocated, as set out in section 4.4.

More formally, the following formula should be applied to emissions from cultivation when processing intermediate products:

 e_{ec} intermediate $product_a \left[\frac{gCO_2eq}{kg_{dry}} \right] = e_{ec} feedstock_a \left[\frac{gCO_2eq}{kg_{dry}} \right] * Feedstock factor_a * Allocation factor intermediate <math>product_a$ [43]

where:

$$Allocation factor intermediate product_{a} = \left[\frac{Energy in intermediate product_{a}}{Energy in intermediate products and co - products}\right]$$

Feedstock $factor_a = [Ratio of kg dry feedstock required to make 1 kg dry intermediate product]$

[44]

At the last processing step, the emission estimate needs to be converted into the unit CO₂eq/MJ of final biofuels, biomass fuels, bioliquids, (call as fuels).

For this transformation, the following formula should be applied to emissions from cultivation:

		KZR INiG System/8	Cracow, December 2023	Directive 2018/2001
--	--	-------------------	-----------------------	---------------------



Certification system of sustainable biofuels,	Issue: 3 rd
biomass fuels and bioliquids production	Date: 19/12/2023
Guidelines for the determination of the life cycle per	Page 53 of 69
unit values of GHG emissions for biofuels, biomass	•
fuels and bioliquids	

$$e_{ec}fuel_{a}\left[\frac{gCO_{2}eq}{MJ\,fuel}\right]_{ec} = \frac{e_{ec}\,feedstock_{a}\,\left[\frac{gCO_{2}eq}{kg_{dry}}\right]}{LHV_{a}\,\left[\frac{MJ\,feedstock}{kg\,dry\,feedstock}\right]} * fuel\,feedstock\,factor_{a}*\,Allocation\,factor\,fuel_{a}$$

where:

 $Allocation \ factor \ fuel_a = \left[\frac{Energy \ in \ fuel}{Energy \ in \ co - products}\right]$ $Fuel \ feedstock \ factor_a = [Ratio \ of \ MJ \ feedstock \ required \ to \ make \ 1 \ MJ \ fuel]$ [46]

Similarly, also the values for e_{p} , e_{td} , and e_l need to be adjusted. In case of e_{p} , and e_{td} , the emissions from the relevant processing step must be added. For (e_{ccr}) and carbon capture and geological storage (e_{ccs}) , dedicated rules apply.

For the purpose of this calculation feedstock factors based on plant data have to be applied. Please note that for the calculation of the feedstock factor the LHV values per dry ton need to be applied while for the calculation of the allocation factor LHV values for wet biomass^o need to be used as this approach was also applied for the calculation of the default values. The assumptions applied in the framework of the calculation of the default values are provided in table 2 for information (assuming that the biofuel is produced in one production step).

Pathway	Сгор	LHV: MJ/kg dry feedstock	MJ feedstock /MJ biofuel	Kg dry feed- stock /MJ biofuel
Sugar boot athenol	Sugar beet	16.3	1.840	0.1129
Sugar beet ethanol Wheat ethanol	Wheat	10.3	1.840	0.1129
Corn ethanol	Corn	17.0	1.862	0.1059
Sugar cane ethanol	Sugar cane	19.6	2.772	0.1414
			2., 72	
FAME biodiesel from rapeseed	Rapeseed	26.4	1.729	0.0655

 Table 2: Assumptions applied for the calculation of default values

^o For the purposes of allocation only, the 'wet definition LHV' is used. This subtracts from the LHV of the dry matter, the energy needed to evaporate the water in the wet material. Products with a negative energy content are treated at this point as having zero energy, and no allocation is made. See also 2018/2001 Annex VI, part B, point 18.

KZR INiG System/8 Cracow, December 2023 Directive 2018/2001

[45]



Certification system of sustainable biofuels,
biomass fuels and bioliquids productionIssue: 3rdDiate: 19/12/2023Date: 19/12/2023Guidelines for the determination of the life cycle per
unit values of GHG emissions for biofuels, biomass
fuels and bioliquidsPage 54 of 69

FAME biodiesel from sunflower	Sunflower seed	26.4	1.610	0.0610
FAME biodiesel from soybeans	Soybeans	23.5	3.078	0.1308
FAME from palm oil	FFB	24.0	2.018	0.0841
HVO from rapeseed	Rapeseed	26.4	1.705	0.0646
HVO from sunflower	Sunflower seed	26.4	1.588	0.0601
HVO from palm oil	FFB	24.0	1.992	0.0830
Pure vegetable oil from rapeseed	Rapeseed	26.4	1.718	0.0651

4.6. Usage of default values

If the conditions defining the usage of default values are met, biofuels, bioliquids, biomass fuels producers may indicate the default greenhouse gas emission savings or disaggregated default values for the indicated fuels production pathways, shown in the Annex 1 of *System KZR INiG/8*.

The values listed in the Annex 1 are based on the RED II. In the event of future EC changes in the default values or the GHG methodology, these changes will immediately be applied to the KZR INiG System. Any changes to the GHG methodology shall be notified to the Commission without delay.

5. Verified data collecting

In internal procedures of an economic operator participating in the KZR INiG Certification System, the method for the determination of greenhouse gas emission values for products shall be recorded. Particularly it shall be noted whether default or actual values are used (KZR INiG system permits both these possibilities).

In cases where default values are used, it is necessary to provide objective proof confirming that the necessary conditions are met.

In cases where actual values are used, the economic operator is obliged to collect identifying information on:

- boundaries of the calculation system;

KZR INiG System/8 Cracow, December 2023	Directive 2018/2001	
---	---------------------	--



- input data (raw materials, energy media);
- output data (products, energy media);
- internal processes together with their energy requirements;
- sources of primary data;
- sources of secondary data;
- method of calculations;
- wastes/residues, co-products.

All data shall be gathered in a clear, readable, transparent way, easy to verify.

6. Switching type of GHG emissions

Every economic operator in the supply chain is obliged to provide intensities of GHG emissions for their products. The intensity may be expressed using the calculated actual values or, if relevant conditions are met, using default values. Below, in Table 3, System participants' options for forwarding GHG emissions are presented.

Supplier	Supplier's GHG emission type	Receiver	GHG emission type of the next step in a supply chain
FGP	Total default value Disaggregated	Intermediate producer	 Only default values can be used. No possibility of switching to other emission type. A numerical value is not given. disaggregated default value
	default value		 for processing stage. A numeric value is not given. disaggregated default value for cultivation stage and actual value for processing stage. Actual value is expressed in gCO₂eq/dry tonne. Notification is given that disaggregated value for cultivation stage was used. The highest NUTS value for the country of origin of biomass. total default value. A numerical value is not given.
KZR INiG System/8	Cracov	v, December 2023	Directive 2018/2001

Table 3. Possible	ontions for	forwarding	CHC emission	vəlues
Table 5. Possible	options for	101 warung	GIIG emission	i values

Certification system of sustainable biofuels,	Issue: 3 rd
biomass fuels and bioliquids production	Date: 19/12/2023
Guidelines for the determination of the life cycle per	Page 56 of 69
unit values of GHG emissions for biofuels, biomass	-
fuels and bioliquids	

	NUTS value expressed in gCO2eq/dry tonne		 either disaggregated default value or actual value for transport may be used. Actual value expressed in gCO₂eq/dry tonne. Notifica- tion is given that emission from cultivation is included as a NUTS value. default value. A numerical value is not given. disaggregated value for cul- tivation stage and actual value
			 for processing stage. Actual value expressed in gCO₂eq/dry tonne. Notification is given that disaggregated value for cultivation stage was used. disaggregated value for cultivation stage and disaggregated value for processing stage. either disaggregated default value or actual value for
Intermediate producer	Total default value	Biofuel producer	 transport may be used. only default value may be used. No possibility to switch to other emission type. Default GHG emission saving is reported, as specified in the RED, expressed in %.
	Disaggregated default value for cultivation stage and actual value for processing stage.		 disaggregated default value for cultivation stage and actu- al value for processing stage. disaggregated default value both for production stage and cultivation stage. Default GHG emission sav- ing is reported, as specified in the RED, expressed in %. either disaggregated default value or actual value for transport may be used.



NOTE

Switching to another option, e.g. from actual to total default value, is possible if relevant requirements are met; these must always be checked.

Particular care is required when using values for transport stage.

7. Annex list

1. Annex 1. Default values and disaggregated default values for biofuels and bioliquids and biomass fuels

2. Annex 2. Soil models

3. Annex 3. Soil (nitrous oxide/N2O) emissions from crop cultivation

8. Changes compared to the previous edition

Date	Section	Previous requirement	Current requirement
31/08/2022	1	The use and production of biofuels, bi- oliquids and biomass fuels should lead to reductions in greenhouse gas emissions compared to fossil fuels. Rules described in this document are to ensure that operators deliver accurate data on GHG emissions of biofuels, bioliquids and biomass fuels. Member States will verify whether these emissions fulfil the requirements of the Renewable Energy Directive recast.	The use and production of biofuels, bi- oliquids and biomass fuels should lead to reductions in greenhouse gas emissions compared to fossil fuels. With respect to Article 29(10) of RED II, the primary role of this document is to ensure that operators deliver accurate data on GHG emissions of biofuels, bioliquids and biomass fuels. Rules described in this document are to ensure that operators deliver accurate data on GHG emissions of biofuels, bioliquids and biomass fuels. Rules described in this document are to ensure that operators deliver accurate data on GHG emissions of biofuels, bioliquids and biomass fuels according to the meth- odology set out in Article 31 of Directive (EU) 2018/2001. Member States will verify whether these emissions fulfil the requirements of the Renewable Energy Directive recast. For this purpose, the Member States need to be informed of the date that the biofuel, bioliquid or biomass installation was in operation.
31/08/2022	4.1	Re a) Default values/disaggregated default val- ues can be applied only if the process technology and feedstock used for the production of the fuels match their de- scription and scope and in the case of biomass fuels also the transport distance. In most cases, it can easily be checked which default value should be applied because many specify only the feedstock used for the production of the biofuel.	Re a) Default values/disaggregated default val- ues can be applied only if the process technology and feedstock used for the production of the fuels match their de- scription and scope and in the case of biomass fuels also the transport distance. In case specific technologies are set out, the default values can only be used if those technologies were actually applied. In most cases, it can easily be checked which default value should be applied because many specify only the feedstock

KZR INiG System/8	
-------------------	--



Certification system of sustainable biofuels,
biomass fuels and bioliquids productionIssue: 3rdDiate: 19/12/2023Date: 19/12/2023Guidelines for the determination of the life cycle per
unit values of GHG emissions for biofuels, biomass
fuels and bioliquidsPage 58 of 69

			used for the production of the biofuel.
31/08/2022	4.1	Please note, that there is no longer any NUTS II restriction on the use of default values.	-
31/08/2022	4.1	Member States may submit to the Com- mission reports including information on the typical greenhouse gas emissions from the cultivation of agricultural raw materi- als of the areas on their territory classified as level 2 in the nomenclature of territorial units for statistics (NUTS) or as a more disaggregated NUTS level in accordance with Regulation (EC) No 1059/2003 of the European Parliament and of the Council. In the case of territories outside the Union, re-ports equivalent to those referred above and drawn up by competent bodies may be submitted to the Commission. The calcula- tion of these values has been scrutinised by the Commission services and thus the KZR INiG may allow operators to apply these values as an alternative to actual values, provided these are available in the unit g CO2eq/dry-ton of feedstock on the Commission website. The calculation of alternative averages for areas and crops which are covered by the NUTS 2 reports should under normal condition not be deemed appropriate, as the appropriate averages have already been calculated by the national authorities.	Member States or competent authorities of third countries may submit to the Com- mission re-ports including information data on the typical greenhouse gas emis- sions from the cultivation of agricultural raw materials feedstock of the areas on their territory classified as level 2 in the nomenclature of territorial units for statis- tics (NUTS) or as a more disaggregated NUTS level in accordance with Regula- tion (EC) No 1059/2003 of the European Parliament and of the Council. In the case of territories outside the Union, reports equivalent to those referred above and drawn up by competent bodies may be submitted to the Commission. These re- ports are usually called "NUTS II2 re- port". The calculation of these values has been scrutinised by the Commission ser- vices and thus the KZR INiG may allow operators to apply these values as an alter- native to actual values, provided these are available in the unit g CO2eq/dry-ton of feed-stock on the Commission website. The calculation of alternative averages for areas and crops which are covered by the NUTS 2 reports should under normal condition not be deemed ap-propriate, as the appropriate averages have already been calculated by the not alternative to actual values to a state the appropriate averages have already been calculated by the normal authorities.
31/08/2022	4.2	-	If at any point of the chain of custody emissions have occurred and are not rec- orded, so that the calculation of an actual value is no longer feasible for operators downstream in the chain of custody, this must be clearly indicated in the delivery notes.
31/08/2022	4.2.	For the purpose of actual GHG emission calculations, whenever available, the standard calculation values published on the Commission website shall be applied. In case alternative values are chosen this must be duly justified and flagged up in the documentation of the calculations in order to facilitate the verification by audi- tors. Below is a recommended list of sources of literature data - Ecoinvent: http://www.ecoinvent.org - Biograce: http://www.biograce.net - GEMIS: http://www.oeko.de	For the purpose of actual GHG emission calculations, whenever available, the standard calculation values published on the Commission website shall be applied listed in Annex IX of COMMISSION IMPLEMENTING REGULATION (EU) of 14.6.2022 on rules to verify sustainabil- ity and greenhouse gas emissions saving criteria and low indirect land-use change- risk criteria shall be applied. If electricity is used within the EU and it is proven that cross-border trade has occurred, the EU average factor for GHG emissions can be used. In case alternative values are chosen

KZR INiG System/8 Cracow, December 2023 Directive 2018/2001



Certification system of sustainable biofuels,
biomass fuels and bioliquids productionIssue: 3rdDate: 19/12/2023Date: 19/12/2023Guidelines for the determination of the life cycle per
unit values of GHG emissions for biofuels, biomass
fuels and bioliquidsPage 59 of 69

31/08/2022	4.2.2.	Data concerning land use: - IPCC Good practice guidance: http://www.ipcc-nggip.iges.or.jp Whenever an item is covered by the list, the use of alternative values must be duly justified. In case alternative values are chosen, this must be highlighted in the documentation of the calculations, in order to facilitate verification by auditors. Only two kinds of units are acceptable: gCO2eq/MJ for biofuel and gCO2eq/dry- ton for raw material and intermediate product. Any emissions from land use change (el)	this must be duly justified and flagged up in the documentation of the calculations in order to facilitate the verification by audi- tors. Only two kinds of units are acceptable: gCO2eq/MJ for biofuel final fuel and gCO2eq/dry-ton for raw material and intermediate product.
31/08/2022	4.2.4.2	that has occurred since 1st January 2008 are taken into account.	Sn - share of feedstock n is calculated
			based on actual data on energy content in relation to dry mass.
31/08/2022	4.2.4.4.	Actual values of emissions from cultiva- tion can only be determined at the origin of the chain of custody. Regulations of this paragraph refer to biofuels, bioliquids, biomass fuels. Economic operators shall declare the method and source used for determining actual values (e.g. average values based on representative yields, fertilizer input, N2O emissions and changes in carbon stock). For agricultural management (eec and el, see formula No. 5 and No 11) it is permit- ted to use either measured or aggregate values. When using aggregate values:	Actual values of emissions from cultiva- tion can only be determined at the origin of the chain of custody. Regulations of this paragraph refer to biomass, biofuels, bioliquids, biomass fuels. Economic operators shall declare the method and source used for determining actual values (e.g. average values based on representative yields, fertilizer input, N2O emissions and changes in carbon stock). Estimates of emissions from agriculture biomass cultivation may be derived from the use of regional averages for cultivation emissions included in the reports referred to in Article 31(4) of Directive 2018/2001 (EU) or the information on the disaggre- gated default values for cultivation emis- sions included in Annex VI of COMMISSION IMPLEMENTING REGULATION (EU) of 14.6.2022 on rules to verify sustainability and green- house gas emissions saving criteria and low indirect land-use change-risk criteria, as an alternative to using actual values. In the absence of relevant information in those reports, averages can be calculated based on local farming practices, for in- stance on data of a group of farms, as an alternative to using actual values. For agricultural management (eec and el, see formula No. 5 and No 11) it is permitted to use either measured or aggregate val- ues. When using aggregate values:

Certification system of sustainable biofuels,
biomass fuels and bioliquids productionIssue: 3rdDate: 19/12/2023Date: 19/12/2023Guidelines for the determination of the life cycle per
unit values of GHG emissions for biofuels, biomass
fuels and bioliquidsPage 60 of 69

31/08/2022 4.2.4.4. Emissions from the extraction or cultiva- Emissions from the	ne extraction or cultiva-
tion of raw materials, eec, shall include tion of raw materia	als, eec, shall include
	issions from the extrac-
	process itself; from the
	and storage of raw ma-
	and leakages; and from
	chemicals or products
	or cultivation. There-
	n from cultivation stage
composes of follow	
	f the fuels for farm ma-
	i the fuels for farm ma-
chinery used;	ation of soading motori
	ction of seeding materi-
al for crop cultivat	
	iction of fertilisers and
pesticides;	
	acidification and liming
application; and	
	rom crop cultivation.
$31/08/2022 4.2.4.4. e_{ec} = e_{seed} + e_{chem} + e_{irr} + ef_{iled} + e_{mm} \qquad \qquad e_{ec} = e_{seed} + e_{chem} + e_{lim}$	$+ef_{iled}+e_{mm}$
where [] where []	
	om seeding material
	rred during production,
	ort of seeds. Where
	s obtained from its own
	ount of biomass re-
tained as seeding material shall be sub-	naterial shall be sub-
	tal biomass production
	biomass production.
1 1 2	cultivation emissions
from the production	n of seeding material
for crop cultivation	n shall be based on
actual data on the	seeding material used.
Emission factors for	or the production and
supply of seeding	material can be used to
	ons associated with the
production of seed	s.
	erator does not know
the factory supply	
should.	- '
	lues provided for in
this Annex IX.	L
	rtiliser acidification and
liming application	
	n the neutralisation of
	ion and application of
aglime shall	r r
	2 emissions from neu-
	ty from nitrogen fertilis-
	reactions in the soil.
	raction specified in
point 3 shall not be	
point 3 shall not be since the recomme	nded use of aglime does



Certification system of sustainable biofuels,
biomass fuels and bioliquids productionIssue: 3rdDate: 19/12/2023Date: 19/12/2023Guidelines for the determination of the life cycle per
unit values of GHG emissions for biofuels, biomass
fuels and bioliquidsPage 61 of 69

			not include aglime used to neutralize ferti- lizer applied in the same year, so there is no possible double counting of fertilizer neutralization emissions.
31/08/2022	4.2.4.4.	Emissions from fuel use in agricultural and forest machinery are calculated according to the equation: []	GHG emissions from the provision of the fuels for farm machinery used. Emissions from fuel (diesel oil, gasoline, heavy fuel oil, biofuels, or other fuel) use in agricultural and forest machinery are calculated according to the equation: [] The amount of fuel use (Q_{mmf}) in farm machinery shall be duly documented. Appropriate emission factors of the fuels must be used in accordance with Annex IX of COMMISSION IMPLEMENTING REGULATION (EU) of 14.6.2022 on rules to verify sustainability and greenhouse gas emissions saving criteria and low indirect land-use change-risk criteria. Where biofuels are used, the default GHG emissions set out in Directive 2018/2001 must be used.
31/08/2022	4.2.4.4.	In order to determine GHG emissions from the use of chemicals used in agriculture, it is necessary to know their GHG emission factors, and the quantity used in relation to their net bio-mass yield. This emission includes also emission generated due to transport of raw material to the first gath- ering point.	This emission includes also emission generated due to transport of raw material to the first gathering point.
31/08/2022	4.2.4.4.	Annual emissions from carbon stock changes caused by land-use change, el The methodology for calculating annual emissions from carbon stock changes specified by the KZR INiG is consistent with the European Commission guidelines. Commission Decision 2010/335/EU (5), which provides for guidelines for the cal- culation of land carbon stocks and is in accordance with Regulations (EU) No 525/2013 and (EU) 2018/841, shall serve as the basis for the calculation of land carbon stocks. Any updates to the method- ology will be implemented by KZR INiG without delay.	Annual emissions from carbon stock changes caused by land-use change, el GHG emissions from any land use change that has occurred since 1 January 2008 shall be taken into account in the GHG calculation, according to the methodology in the RED recast Annexes V and VI, and Commission Decision 2010/335/EU of 10 June 2010 (as amended under the RED recast).

Certification system of sustainable biofuels,
biomass fuels and bioliquids productionIssue: 3rdDate: 19/12/2023Date: 19/12/2023Guidelines for the determination of the life cycle per
unit values of GHG emissions for biofuels, biomass
fuels and bioliquidsPage 62 of 69

31/08/2022	4.2.4.4.	Emission saving from soil carbon accumu- lation via improved agricultural manage- ment esca. For the purposes of the calculation referred to formula [5], greenhouse gas emissions savings from improved agriculture man- agement, esca, such as shifting to reduced or zero-tillage, im-proved crop/rotation, the use of cover crops, including crop residue management, and the use of organ- ic soil improver (e.g. compost, manure fermentation digestate), shall be taken into account only if solid and verifiable evi- dence is provided that the soil carbon has increased or that it is reasonable to expect to have increased over the period in which the raw materials concerned were cultivat- ed while taking into account the emissions where such practices lead to increased fertiliser and herbicide use	Emission saving from soil carbon accumu- lation via improved agricultural manage- ment esca. For the purposes of the calculation re- ferred to formula [5], greenhouse gas emissions savings from improved agricul- ture management, esca, such as shifting to reduced or zero-tillage, im-proved crop/rotation, the use of cover crops, in- cluding crop residue management, and the use of organic soil improver (e.g. com- post, manure fermentation digestate, bio- char, ect.), shall be taken into account only if solid and verifiable evidence is provided that the soil carbon has increased or that it is reasonable to expect to have increased over the period in which the raw materials concerned were cultivated while taking into account the emissions where such practices lead to increased fertiliser and herbicide use
31/08/2022	4.2.4.4.	E _{sca} is calculated according to the follow- ing formula: $E_{sca} = (CS_R - CS_A) \times 3.664 \times 1/Y \times 1/P$ [] If applied, the esca value is transferred throughout the supply chain, expressed in kg CO2eq/dry tonne.	herbicide use E _{sca} is calculated according to the follow- ing formula: $E_{sca} = (CS_R - CS_A) \times 3.664 \times 10^6 \times 1/n \times 1/P$ -e _f [] The application of the above methodology on esca and the calculation of the actual GHG emissions values shall be duly veri- fied by certification bodies and document- ed in audit reports. Before allowing EOs to use esca value, the KZR INiG will prepare a detailed guidance on the applica- tion of this methodology, including on the validated soil models to economic opera- tors and certification bodies as well as to support the auditors in their verification tasks. KZR INiG will include detailed statistical information and qualitative feedback on the implementation of the esca methodology in the annual activity reports to be submitted to the Commis- sion.] If applied, the esca value is transferred throughout the supply chain, expressed in kg CO2eq/dry tonne.
31/08/2022	4.2.4.5.	The use of actual values for processing is only possible if information on the emis- sions of all processing steps was included at the appropriate processing step.	Actual values of emissions from pro- cessing can only be determined if emis- sions of all pro-cessing steps are recorded and transmitted through the chain of cus- tody.

Certification system of sustainable biofuels,
biomass fuels and bioliquids productionIssue: 3rdDiate: 19/12/2023Date: 19/12/2023Guidelines for the determination of the life cycle per
unit values of GHG emissions for biofuels, biomass
fuels and bioliquidsPage 63 of 69

31/08/2022	4.2.4.6.	Economic operators will only be able to use actual values for transport if emissions of all relevant transport steps are taken into account. Therefore, in case no infor- mation on actual transport emissions is available at a stage where transport emis- sions should have occurred, the calculation of actual transport emissions cannot be considered as an option	Actual values of emissions from transport can only be determined if emissions of all transport steps are recorded and transmit- ted through the chain of custody. Econom- ic operators will only be able to use actual values for transport if emissions of all relevant transport steps are taken into account. Therefore, in case no information on actual transport emissions is available at a stage where transport emissions should have occurred, the calculation of actual transport emissions cannot be con- sidered as an option.
19/12/2023	4.1	The RED II [] participants. Member States or competent authorities of third countries may submit to the Commission reports including data on typical greenhouse gas emissions from cultivation of feedstock These reports are usually called "NUTS 2 report". The calculation of these values has been scrutinised by the Commission services and thus the KZR INiG allows operators to apply these values as an alternative to actual values, provided these are available in the unit g CO2eq/dry ton of feedstock on the Commission website. The calculation of alternative averages for areas and crops which are covered by the NUTS 2 reports should under normal condition not be deemed appropriate, as the appropriate averages have already been calculated by the national authorities. It is also possible to calculate average GHG values for a certain region, provided that this takes place on a more fine-grained level. Use of such values should be restricted to farm groups only. In this context, it is important to note that the values included in the NUTS 2 reports do not represent disaggregated default values. Therefore, they can only be used as input for the calculation of actual values but not to report emissions from cultivation in the unit CO2eq/MJ of fuel. It is necessary to communicate whether the calculation of actual values remains an option [] had to be used.	The RED II [] NUTS II values being subject to the im- plementing act in accordance with article 31(4) of Directive 2018/2001 can be used by economic operators. It is also possible to calculate average GHG values for a certain region, provided that this takes place on a more fine- grained level. Use of such values should be restricted to farm groups only. In this context, it is important to note that the values included in the NUTS 2 reports do not represent disaggregated default values. It is necessary to communicate whether the calculation of actual values remains an option. [] had to be used.

19/12/2023	4.2.1	For the purpose [] criteria and low indi-	For the purpose [] criteria and low indi-
		rect land-use change-risk criteria shall be applied. If electricity is used within the EU and it is proven that cross-border trade has	rect land-use change-risk criteria shall be applied in case alternative values are cho- sen this must be duly justified and flagged
		occurred, the EU average factor for GHG emissions can be used. In case alternative values are chosen this must be duly justi-	up in the documentation of the calcula- tions in order to facilitate the verification by auditors.
		fied and flagged up in the documentation of the calculations in order to facilitate the verification by auditors.	
19/12/2023	4.2.1	-	Added: Apart from the option to use default val- ues set out in Directive 2018/2001 (RED II), economic operators can use actual values for fuels used in the production
			values for fuels used in the production process (both transport fuels and heating fuels), calculated in line with the method- ologies in Annexes V and VI of RED II. [] The Union database once operational
19/12/2023	4,2,4,1	The efficiency is calculated for each unit	will facilitate this process. The efficiency is calculated for each unit
		separately	separately. If the efficiency does not apply (e.g. total amount of heat is used for dry- ing) it is assumed that efficiency equals 100% for the purpose of GHG emissions calculations.
19/12/2023	4.2.4.1	-	Added: The total emission factor of the biomass fuels resulting from a co- digestion of different substrates shall be calculated as a sum and taking into ac- count on prorata the share of the respective inputs and their emission fac- tors. Therefore, the GHG value needs to be calculated as a single value for the whole amount of the biogas/ bio methane,
19/12/2023	4.2.4.4	Estimates of emissions from agriculture	resulting from the co-digestion. In accordance with Article 31(4) of Di-
		biomass cultivation may be derived from the use of regional averages for cultivation emissions included in the reports referred to in Article 31(4) of Directive 2018/2001 (EU) or the information on the disaggre- gated default values for cultivation emis- sions included in Annex VI of COMMISSION IMPLEMENTING REGULATION (EU) of 14.6.2022 on	rective (EU) 2018/2001 (REDII), the Commission may by means of implement- ing acts decide that respective reports from EU Member States or third coun- tries, submitted in accordance with Article 31 paragraphs 2 and 3 contain accurate data for the purposes of measuring the greenhouse gas emissions associated with the cultivation of agriculture biomass
		rules to verify sustainability and green- house gas emissions saving criteria and low indirect land-use change-risk criteria, as an alternative to using actual val-	feedstock produced in the areas included in such reports for the purposes of Article 29(10). Therefore, only respective values that have been subject to such implement-
		ues.[]	ing acts can be used by economic operator and respectively by certifications schemes. In case no such values exist, economic operators in the respective areas can al-
			ways use either the existing disaggregated



Certification system of sustainable biofuels,
biomass fuels and bioliquids productionIssue: 3rdDiomass fuels and bioliquids productionDate: 19/12/2023Guidelines for the determination of the life cycle per
unit values of GHG emissions for biofuels, biomass
fuels and bioliquidsPage 65 of 69

			default values in Annex V of REDII or actual values, calculated in line with the methodology in part C of the same annex []
19/12/2023	4.2.4.4.	Input data [] within the commonly accepted data range when available.	Input data [] within the commonly ac- cepted data range when available. Using actual values gathered from farmers in the form of surveys is also permitted. Howev- er, FGP shall ensure that the surveyed sample is representative
19/12/2023	4.2.4.4.	-	Added: FGP determines validity period of aggregated values. The period shall corre- spond to the time periods from which the data comes. For example, if aggregated values base on yearly statistical data, the aggregated values are valid for a period of one year. However, it cannot be longer than five years. Verification of aggregated values is performing according to the same rules as verification of actual values.
19/12/2023	4.2.4.4.	the provision of the fuels for farm machin- ery used	The GHG emissions from crop cultivation (field preparation, seeding, fertiliser and pesticide application, harvesting, collec- tion) shall include all emissions from the use of fuels (such as diesel oil, gasoline, heavy fuel oil, biofuels, or other fuels) in farm machinery
19/12/2023	4.2.4.4.	Capture of CO2 in the cultivation of raw materials shall be excluded Estimates of emissions from agriculture biomass culti- vation may be derived from the use of regional averages for cultivation emissions included in the reports referred to in Arti- cle 31(4) of RED II or the information on the disaggregated default values for culti- vation emissions, as an alternative to using actual values. In the absence of relevant information in those reports it is allowed to calculate averages based on local farm- ing practises based for instance on data of a group of farms, as an alternative to using actual values.	Capture of CO2 in the cultivation of raw materials shall be excluded.
19/12/2023	4.2.4.4.	-	Added: Soil emissions from crop cultiva- tion (efield) An appropriate [] KZR INiG requires the use of the GNOC tool to calculate soil N2O emissions when available (https://gnoc.jrc.ec.europa.eu/).

KZR	INiG	System/8
11211	11 11 0	S J Stern O

-	

Certification system of sustainable biofuels,	Issue: 3 rd
biomass fuels and bioliquids production	Date: 19/12/2023
Guidelines for the determination of the life cycle per	Page 66 of 69
unit values of GHG emissions for biofuels, biomass	
fuels and bioliquids	

19/12/2023	4.2.4.4.	These emissions consist of two different components: [] KZR INiG recommends GNOC (https://gnoc.jrc.ec.europa.eu/) to calculate field emission.	Removed
19/12/2023	4.2.4.4.	-	Added: Emissions from collection: Emissions from the collection of raw materials include all the emissions result- ing from the collection of raw materials and their transport to storage. [] By way of derogation from this rule, pro- ducers may use an average value for an individual electricity production plant for electricity produced by that plant if it is not connected to the electricity grid and sufficient information are available to derive an emission factor.
19/12/2023	4.2.4.5	-	Added: The term "land use change" refers to changes among the six land categories recognised by the IPCC (forest land, grassland, cropland, wetlands, settlements, and other land). [] after 20 years or when the crop reaches maturity, whichev- er is the earlier.
19/12/2023	4.2.4.5	GHG emissions from any land use [] in the RED recast Annexes V and VI, and Commission Decision 2010/335/EU of 10 June 2010 (as amended under the RED recast). Note that Commission Decision 2010/335/EU is due for review. Any changes will be implemented by KZR INiG with immediate effect.	GHG emissions from any land [] in the RED recast Annexes V and VI, and Commission Decision 2010/335/EU of 10 June 2010 (as amended under the RED recast). COMMISSION DECISION of 10 June 2010 on guidelines for the calcula- tion of land carbon stocks for the purpose of Annex V to Directive 2009/28/EC is under review. Any changes will be im- plemented with immediate effect.
19/12/2023	4.2.4.6	However [] measured. Economic opera- tors are obliged to use only models that have been validated by KZR INiG. KZR INiG informs the economic operators and the certification bodies, performing audits on their behalf, about the models that they have validated for such. The FGP that intends to benefit from the esca emission reduction is obliged to adopt or develop a soil model that will unequiv- ocally confirm the accumulation of carbon in the soil. The FGP can use generally available models (e.g. ECOSSE, CENTURY, RothC, etc.) or develop its own model to confirm esca emissions. The model used by the economic operator is subject to verification and must be ap- proved by the KZR INiG System. Intro- duced models need to focus on simulating	However [] measured. The FGP that intends to benefit from the esca emission reduction is obliged to adopt a soil model that will unequivocally confirm the accu- mulation of carbon in the soil. The FGP is obliged to prepare a detailed procedure describing the way how esca is calculated, monitored, verified and documented (in- cluding the frequency of sampling, storage of samples etc). The FGP can use reliable models: CENTURY, RothC to confirm esca emis- sions. However, if the economic operator intends to use other models these models must be approved by the KZR INiG Sys- tem. Short descriptions of approved mod- els are placed in the annex 2 of documents System KZR INiG/8. What is more, the KZR INiG system publishes information

Certification system of sustainable biofuels,
biomass fuels and bioliquids productionIssue: 3rdDate: 19/12/2023Date: 19/12/2023Guidelines for the determination of the life cycle per
unit values of GHG emissions for biofuels, biomass
fuels and bioliquidsPage 67 of 69

detailed physical or biological processes	about approved models on its website
that explicitly describe system behaviour.	(model description, model structure, scope
The FGP procedures shall provide basic	(applicability) of the model, simulated gas
information about the model, the scope of	flows, simulates soil nutrients, model
the model and the measures applied in its	limitations, and others).
own farm affecting the accumulation of	
carbon, including an indication of possible	The economic operator certified by KZR
beneficial solutions.	INiG is entitled to submit a model for
The model introduced by the FGP shall	approval. After receiving the model sub-
indicate the input data of the model used	mission, the KZR INiG System orders a
for the simulation, i.e. the relevant proper-	review of the model by two reviewers.
ties:	The KZR INIG system requires that the
- physical - soil hydraulic properties, pre-	reviewer be an expert in soil science and
cipitation, soil texture, pH, plant nitrogen,	have at least a doctorate in soil science. To
phosphorus and sulfur content, lignin	approve the model, two positive re-views
	of the model and an internal assessment
content in plant material, initial soil car-	
bon, nitrogen transformations (mineralisa-	by the KZR INiG System are required.
tion/immobilisation, nitrification, denitrifi-	The review should include a basic sum-
cation, nitrate leaching, dissolved matter	mary of the model, scope of the model and
leaching organic matter, ammonia volati-	any limitations or restrictions on its use,
lization, nitrogen uptake by plants), age-	summary of input parameters. Reviews are
ing,	published on the KZR INiG website in
- biological - functions of relative crop	two languages: English and national lan-
responses to water and salt (e.g. aerobic/	guage. The FGP procedures shall provide
anaerobic decomposition of soil organic	basic information about the model, the
matter pools, decomposition of soil organ-	scope of the model and the measures ap-
ic matter pools, amount of manure,	plied in its own farm affecting the accu-
- management (quality and quantity of	mulation of carbon, including an indica-
water used, lignin content in plant materi-	tion of possible beneficial solutions.
al),	A schedule should be developed and the
- economic - yield value, yield determined	method of soil sampling for model valida-
and static expenses, capital return, water	tion should be described, and records
pricing, farm unit size, etc.	should be kept of all tests carried out.
A schedule should be developed and the	The results of subsequent tests should be
method of soil sampling for model valida-	entered into the model and, after the anal-
tion should be described, and records	ysis, the impact of the change of cultiva-
should be kept of all tests carried out.	tion on the accumulation of carbon in the
The results of subsequent tests should be	soil should be de-scribed.
entered into the model and, after the analy-	Later [] should be included.
sis, the impact of the change of cultivation	Following procedure shall apply:
on the accumulation of carbon in the soil	Step 1
should be described. Later [] should be	The EO declares the soil model used and
included.	sends it to the KZR INiG System for ap-
Following procedure shall apply:	proval.
Step 1	Step 2
-	The model is assessed by two experts in
The EO elaborates a model according to KZP INiC requirements	
KZR INiG requirements.	the field of soil science and approved by
Step 2 The model is serified by the CD during the	the KZR INiG System
The model is verified by the CB during the	Step 3 The EQ is allowed to use the model and to
audit.	The EO is allowed to use the model and to
Step 3	claim esca saving until the next planned
After positive results of CB verification,	audit.
the EO applies for a recognition of the	Step 4
model by KZR INiG.	The CB performs verification of the model
Step 4	during the next planned audit. Verification
The model is evaluated by KZR INiG. If	takes into account conformity with current

KZR INiG System/8	Cracow, December 2023	Directive 2018/2001

Certification system of sustainable biofuels,
biomass fuels and bioliquids productionIssue: 3rdDiomass fuels and bioliquids productionDate: 19/12/2023Guidelines for the determination of the life cycle per
unit values of GHG emissions for biofuels, biomass
fuels and bioliquidsPage 68 of 69

	the result of evaluation is positive, the model is finally approved. Step 5	methodology and correctness of input data.
	The EO is allowed to use the model and to claim esca saving until the next planned audit, provided that the methodology stays	
	unchanged. Step 6	
	The CB performs verification of the model during the next planned audit. Verification	
	takes into account conformity with current methodology and correctness of input data.	
19/12/2023 4.2.4.6	The [] in soil. The KZR INiG scheme prepares a detailed report, presenting the	The [] in soil. The related final actual values that are established based on the
	validated modelling method used and its	soil measurement results, shall be used to
	underlying assumptions. The related final actual values that are established based on	adjust the annual claims of emissions savings from soil carbon accumulation via
	the soil measurement results, shall be used to adjust the annual claims of emissions	agricultural management (esca), made on the basis of modelling.
	savings from soil carbon accumulation via	the basis of modennig.
	agricultural management (esca), made on the basis of modelling.	
19/12/2023 4.2.4.6	The application [] reports. Before allow-	The application [] reports. KZR INiG
	ing EOs to use esca value, KZR INiG will prepare a detailed guidance on the applica-	will include detailed statistical information and qualitative feedback on the implemen-
	tion of this methodology, including on the	tation [] Commission.
	validated soil models to economic opera- tors and certification bodies as well as to	
	support the auditors in their verification tasks. KZR INiG will include detailed	
	statistical information and qualitative	
	feedback on the implementation [] Commission.	
19/12/2023 4.2.4.8.	Note on emissions from filling stations and	Please note that, the emissions at the fuel
	depots. Source: Additional background infor-	depot need to be included. Emissions at the depot and filling station both relate to
	mation on depot and filling station emis- sions provided by the European Commis-	electricity usage. The following values for
	sion to the EU voluntary schemes	electricity consumption at depots and filling stations can be applied.
	The Communication 160/02 (see section 2.1) states that:	 Depot: 0.00084 MJ/MJ fuel Filling station: 0.0034 MJ/MJ
	"Member States need to define which	fuel
	economic operators need to submit the information concerned. Most transport	The associated GHG emissions shall be calculated using the national level emis-
	fuels are subject to excise duty, which is	sion factors, as set out in Annex IX of the
	payable on release for consumption (9). depot and filling station both relate to	Implementation Regulation 2022/996. Biomethane loses occurring during
	electricity usage. One important point to	transport via pipeline shall be added to the
	note is that for imported biofuels there may be several depots that need to be	emission calculated in the life cycle. Standard industry factors are to be applied
	included in the calculation (e.g. import and export terminals). []	(see document System KZR INiG/1). For gas losses, the 2019 report which contains
	NOTE	the calculations to
	Depot and filling station emissions will be updated using the latest EU electricity grid	obtain the default values in RED II con- tains an emission factor of 0.17.
	factor. After that, the KZR INiG will re-	g CH4/MJ NG supplied.

	KZR INiG System/8	Cracow, December 2023	Directive 2018/2001
--	-------------------	-----------------------	---------------------

Certification system of sustainable biofuels,	Issue: 3 rd
biomass fuels and bioliquids production	Date: 19/12/2023
Guidelines for the determination of the life cycle per	Page 69 of 69
unit values of GHG emissions for biofuels, biomass	_
fuels and bioliquids	

		quire System participant to use updated numbers immediately.	
19/12/2023	7.	-	Added: 7. Annex list 1. Annex 1. Default values and disaggre- gated default values for biofuels and bi- oliquids and biomass fuels 2. Annex 2. Soil models 3. Annex 3. Soil (nitrous oxide/N2O) emissions from crop cultivation

KZR INiG System/8 Cracow, December 2023 Directive 2018/2001
